

George Wright Clubhouse Study - Phase II Draft Options

City of Boston Martin J. Walsh, Mayor

Boston Public Facilities Department Boston Parks and Recreation Department



PFD Project # 7112 Phase II Report

Community Advisory Meeting #2
December 7, 2017

GEORGE WRIGHT CLUBHOUSE STUDY - Community Advisory Meeting

December 7, 2017

AGENDA

- I. Introductions
- II. Phase I
 - i. Existing Conditions
 - ii. Study Goals
 - iii. Program Recommendations
- III. Phase II Draft Options
 - i. Site Options A &B
 - ii. Clubhouse Option A1 & A2
 - iii. Clubhouse Option B-1, B-2 & B-3
- **IV.** Comments
- V. Next Steps

PROJECT GOALS AND OBJECTIVES

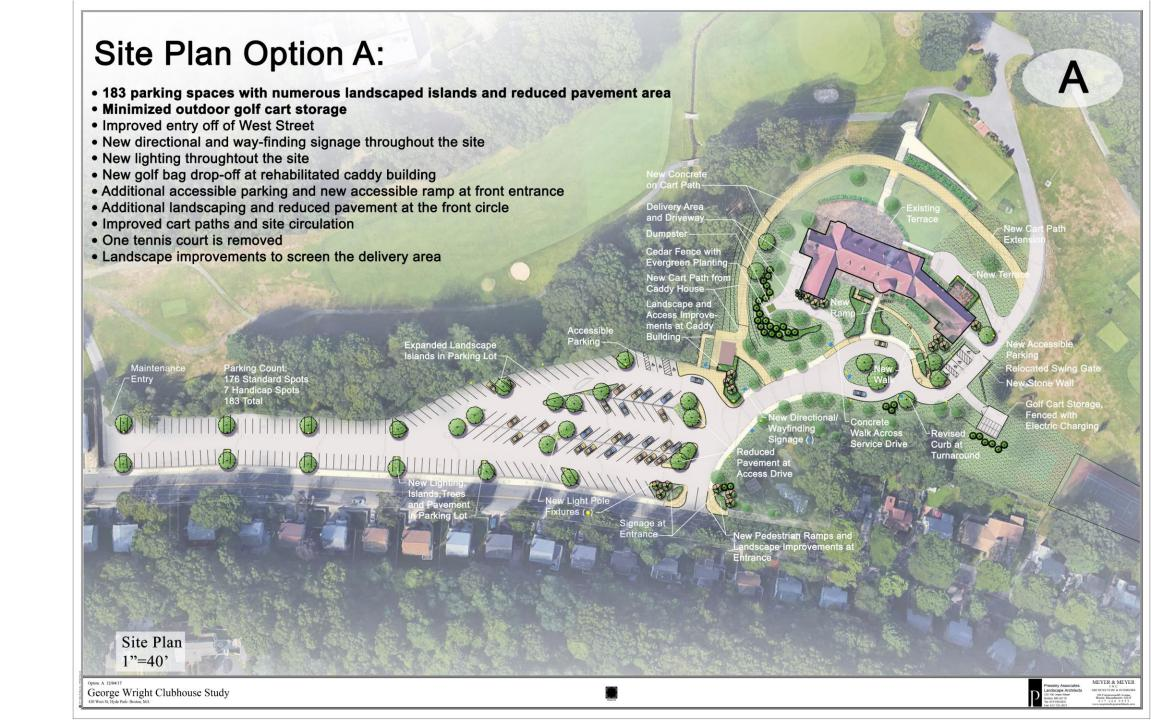
- Improve public services and maximize community involvement
- Operation of year round community activities
- Ability to host community functions
- Creation of an attractive neighborhood restaurant and bar
- Maximize efficient use of existing building
- Provide efficient year round climate control
- Promote the continued successful operation of the original Don Ross Golf Course
- Provide full HC Accessibility
- Improve connections between parking and golf facilities

PROGRAMMATIC RECOMMENDATIONS

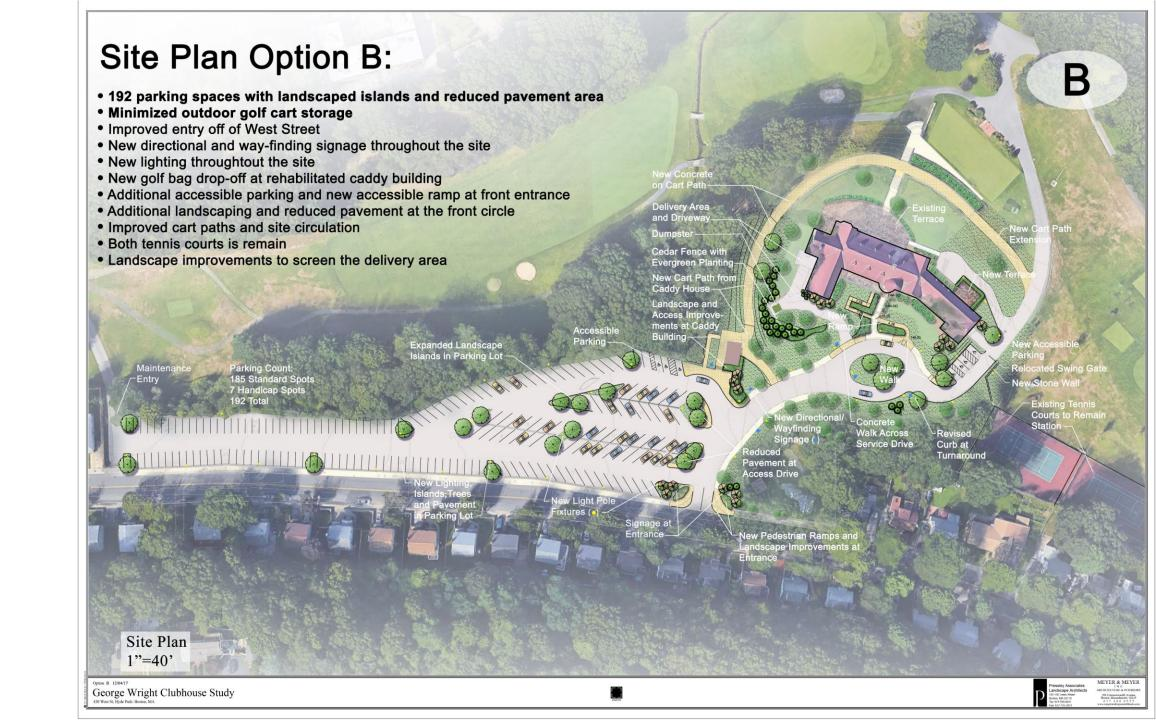
- Provide Accessibility for all areas on site and clubhouse
- Increase Kitchen & Storage space to meet Option's food service requirements
- Decrease size of Locker Rooms and provide storage for golf bags and Accessible Toilet Facilities
- Provide improved space for 150 seat Golf Tournament functions
- Improve Entrance and Circulation with sight lines to Pro Shop and Historic Display.
- Provide Golf Simulators with food services
- Move Offices to Second Floor level to increase public use of First Floor
- Reline parking lot to increase spaces for each Option's parking demand Spaces:130 to 185+
- Provide Golf Cart sheltered storage and convert to electric carts
- Provide Option for separate Function Room that can be rented & host community events









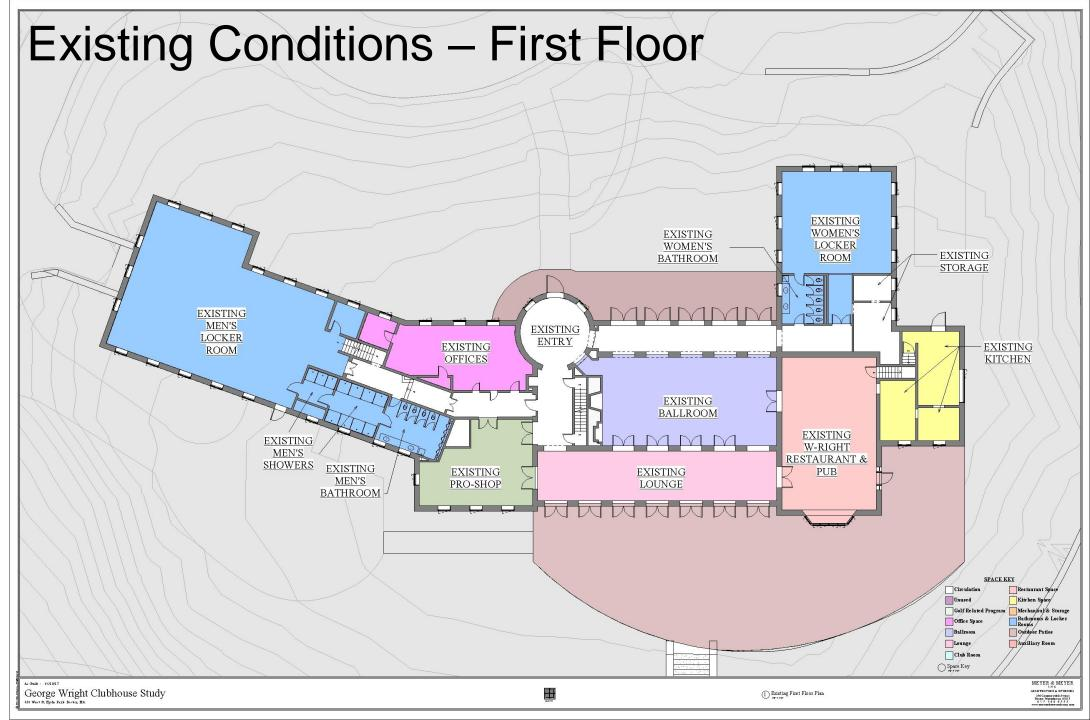






First Floor- approx. 12,000gsf

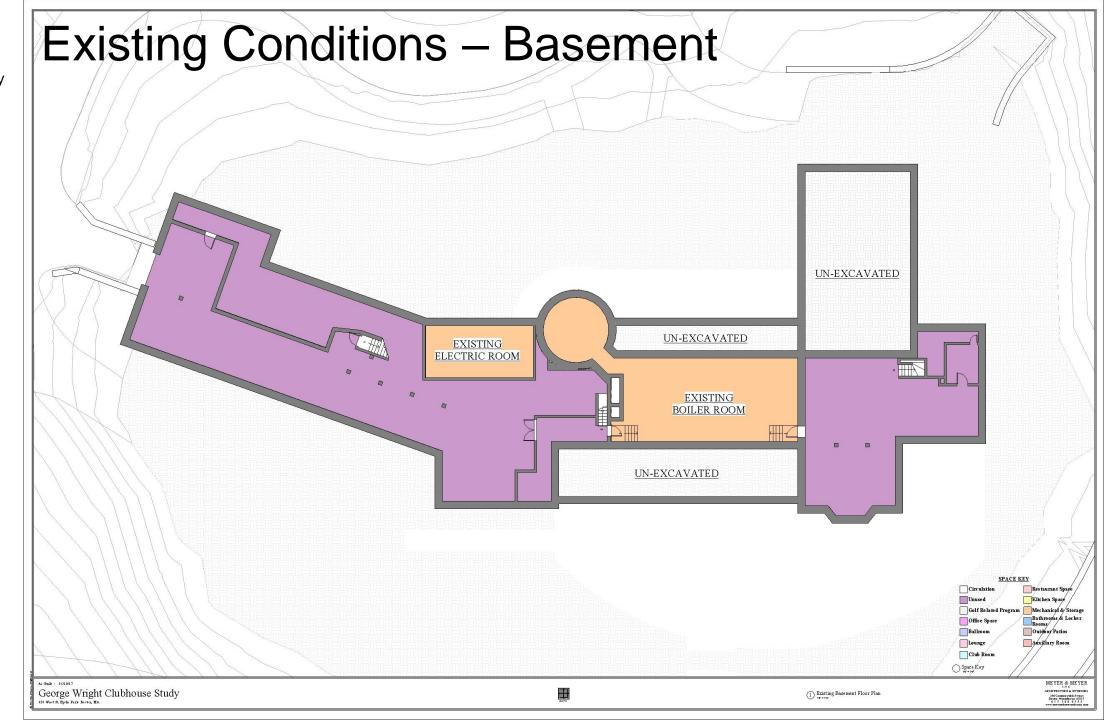
- Front Entry/ Lobby-493sf
- Main Hall & Lounge-1,173sf
- Restaurant & Bar-1,039sf
- Kitchen & Storage-749sf
- Outdoor Patio- 3,709sf
- Golf Pro Shop- 620sf
- Men's Locker Room-2,338sf
- Women's Locker
 Room- 877sf
- Men's and Women's
 Toilets- 359sf
- · Offices 630sf
- · Circulation- 194sf



Basement- approx.

6,000gsf

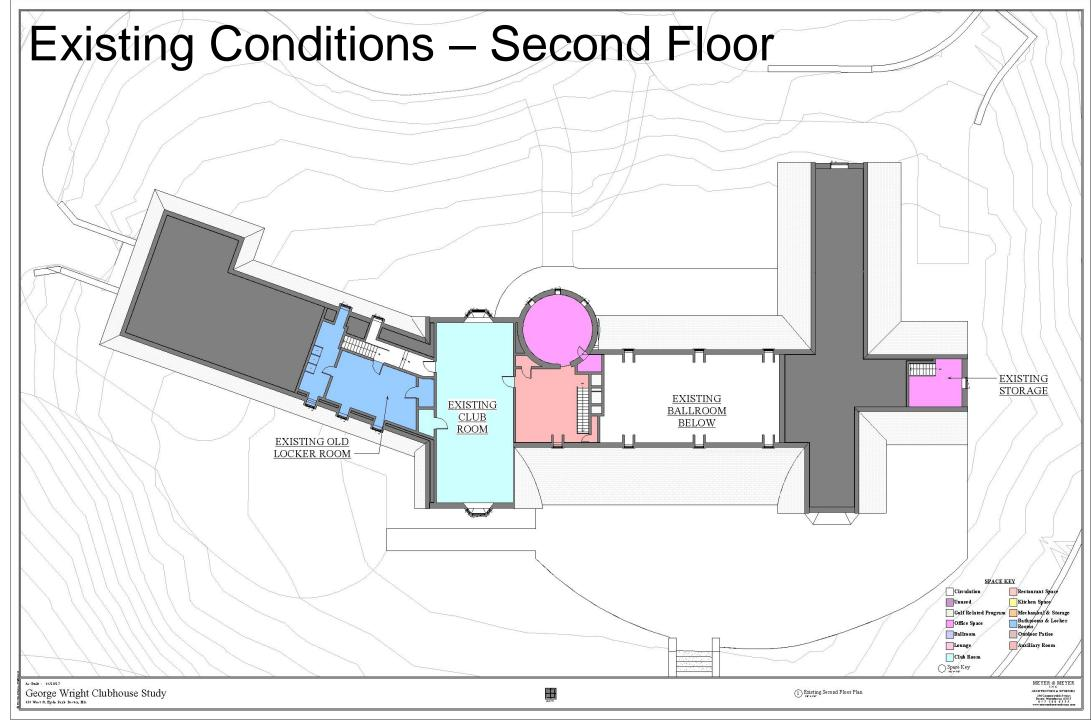
- Mechanical and utility functions- 493sf
- Unused spaces-5,379sf



Second Floor- approx.

2,600gsf

- Old Locker Room-531sf
- Club Room
- Auxiliary- 1,015sf & 377sf
- · Curley Room- 304sf
- Kitchen Office- 148sf
- · Circulation- 194sf



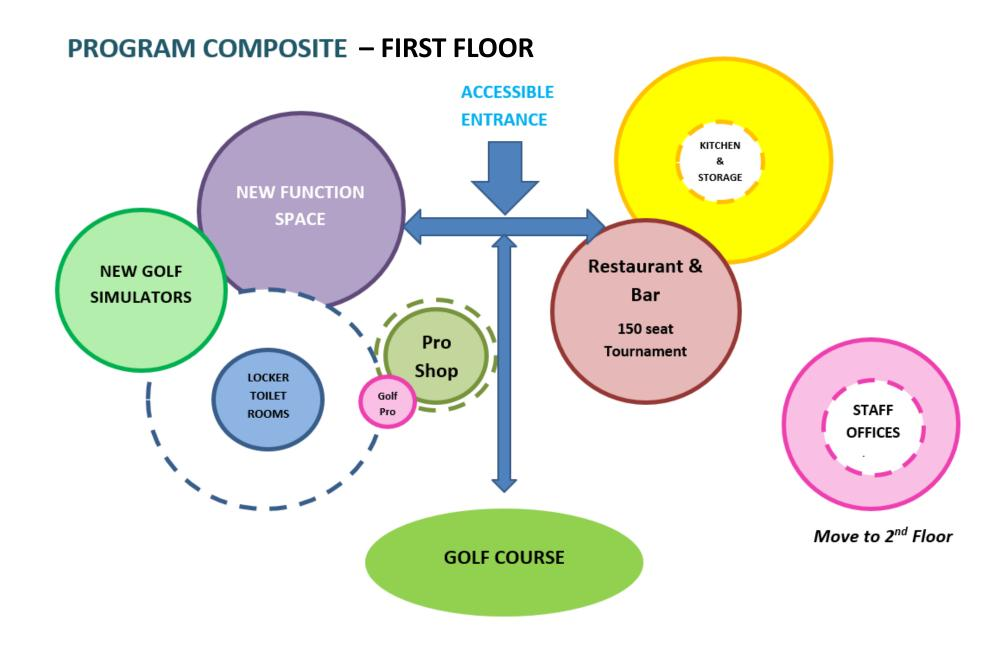
Space use:

Option A – "Right Sized" current level of service

- Main Hall and Restaurant/ Bar for Functions- 150 person seating
- Golf Simulators (3)- year round with small Bar- 28 person seating
- Enlarge Kitchen and Kitchen Storage to support functions
- Pro Shop more open to Lobby and Entry
- New Men's and Women's Toilet Rooms
- New Office spaces

Option B – Seasonal Approach and Expanded Services

- Similar Space Use as Option A
- Main Hall and Restaurant/ Bar for 150 person seating
- Additional Seasonal Function Room for 130 person seating
- Off Season Golf Simulators (3) with 20 person seating
- Enlarge Kitchen and Kitchen Storage to support timed functions

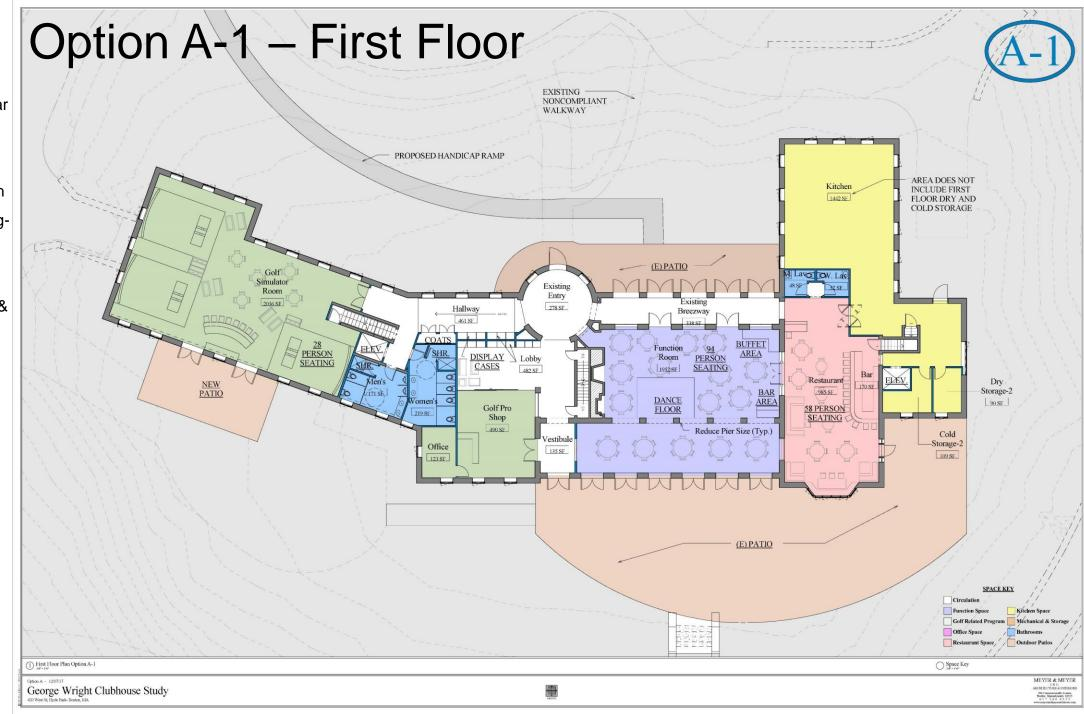




First Floor "Right Size" current level of service

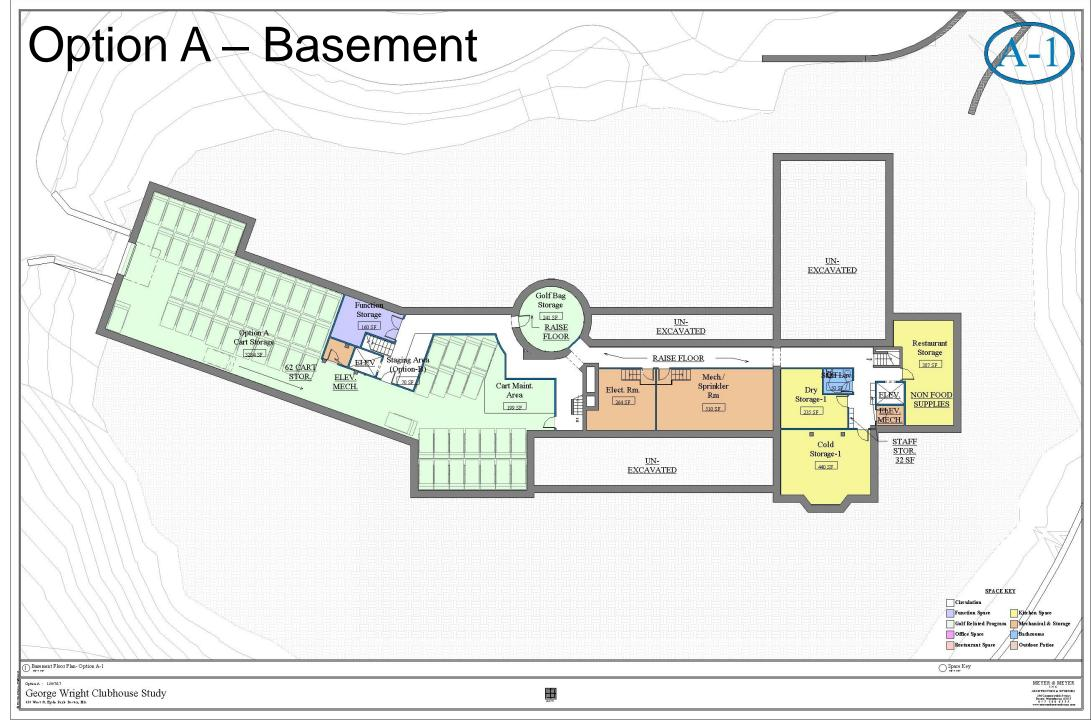
- Golf Simulators (3) year round- 28 person seating- 2,036sf
- Function Room at Main Hall- 94 person seating-1,952sf
- Restaurant & Bar- 58
 person seating- 985sf &

 170sf
- 150 person total tournament seating
- Enlarge Kitchen- size supports 200 person seating- 1,442sf
- (2) New Elevators
- Accessible front entry
- Improve sight lines
- Resize Men's and
 Women's Toilet Room
- Men's and Women's Toilets adjacent to Restaurant



Basement "Right Size" current level of service

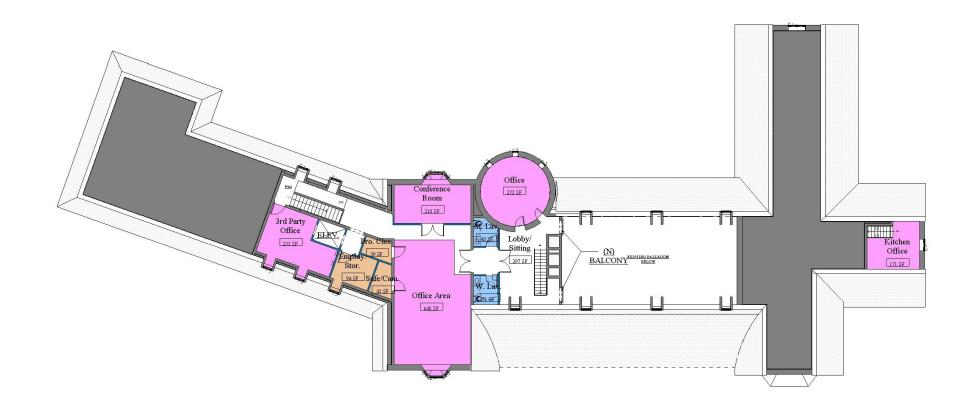
- 62 Golf Cart Storage & Maintenance Area-3,284sf – Requires additional cart storage at tennis court location
- Function Storage-160sf
- Golf Bag Storage-241sf
- Electrical Room- 264sf
- Mechanical/Sprinkler
 Room- 510sf
- Kitchen Storage &
 Staff Toilet- 1,112sf



Second Floor "Right Size" current level of service

- Office Space- 1,338sf
- Conference Room-210sf
- Lobby/ Sitting- 297sf
- Men's & Women's
 Lav- 45sf & 51sf
- Storage- 176sf

All Options – Second Floor



SPACE KEY

Circulation

Function Space

Golf Related Program

Mechanical & Storage

Office Space

Bathrooms

Restaurant Space

Outdoor Patios

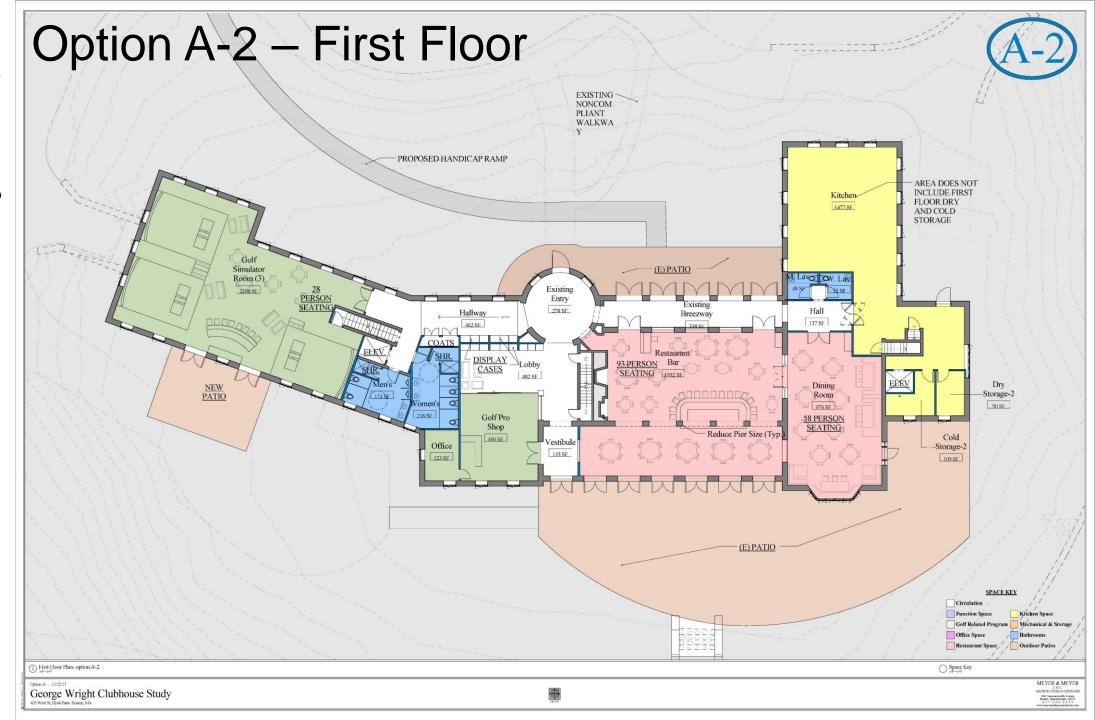
(1) Second Floor Plan- All Options

George Wright Clubhouse Study

MEYER &
AMENIA
A

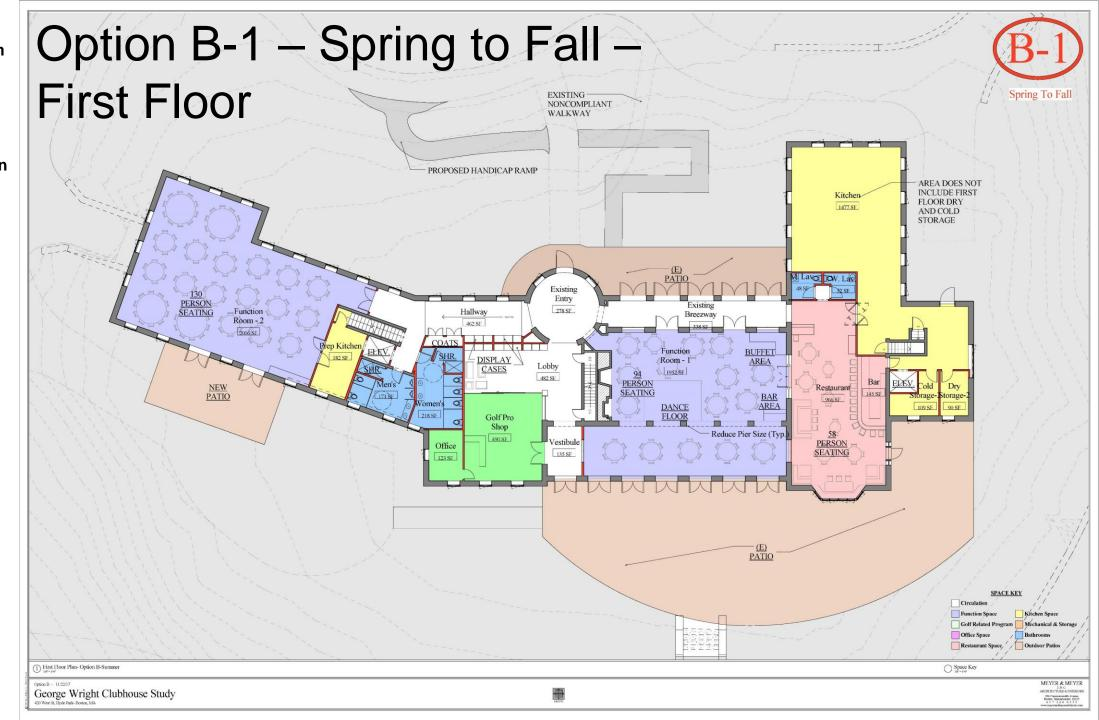
First Floor Right Size" current level of service- similar to A-1 Option but with:

- Restaurant & Bar at
 Main Hall with
 adjacent Dining Hall to
 south
- Restaurant/ Bar- 93 person seating
- Dining Room- 58 person seating
- 150 person total golf tournament seating

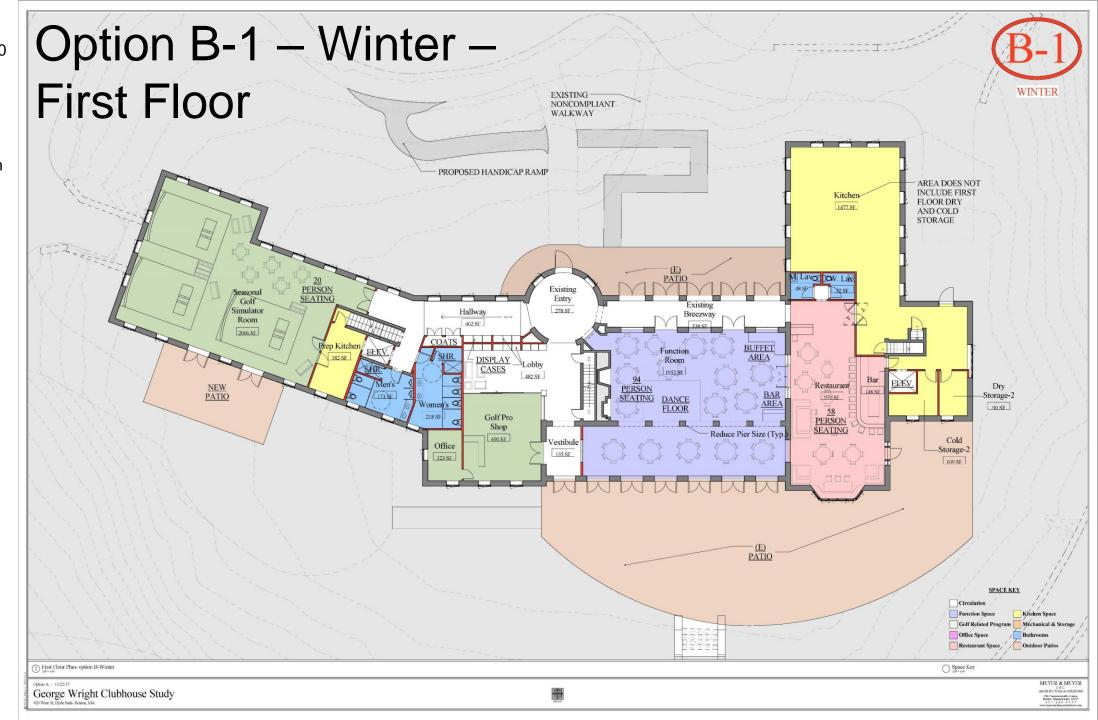




- "Seasonal" Function
 Room- 130 person
 seating- 2006sf
- Prep Kitchen- 182sf
- Year- round Function
 Room at Main Hall 1,952sf
- Restaurant & Bar-975sf & 144sf
- Additional program elements match A Options

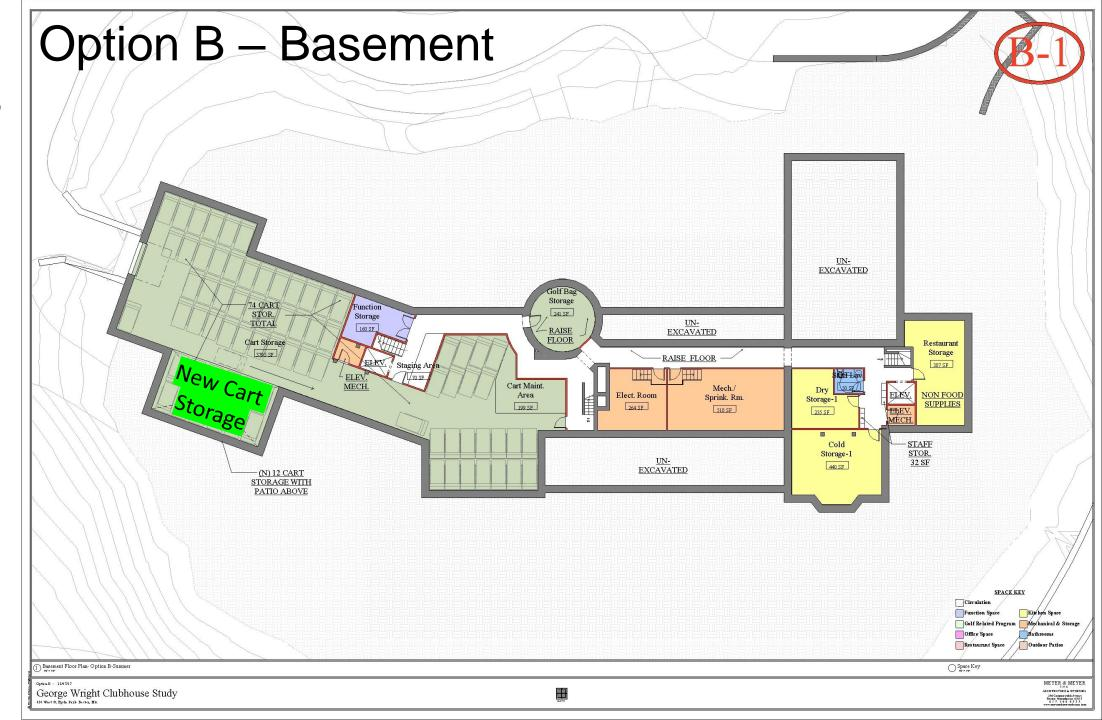


- Golf Simulators (3)- 20 person seating-2,006sf
- See B-Spring Option for remaining program

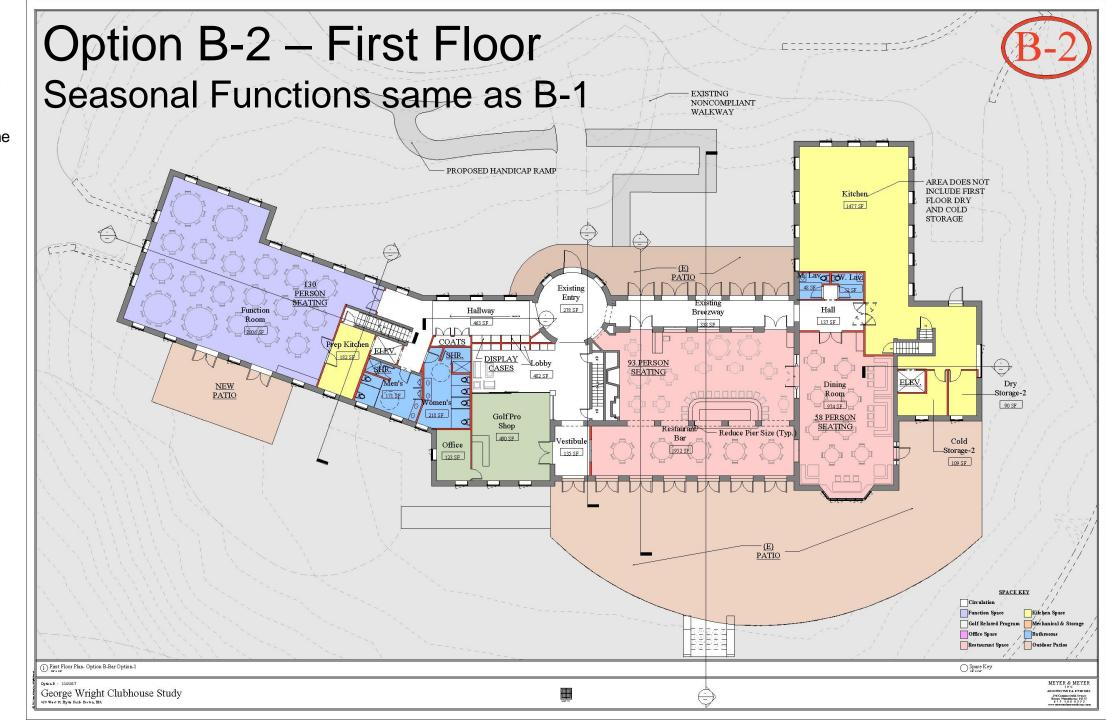


Basement

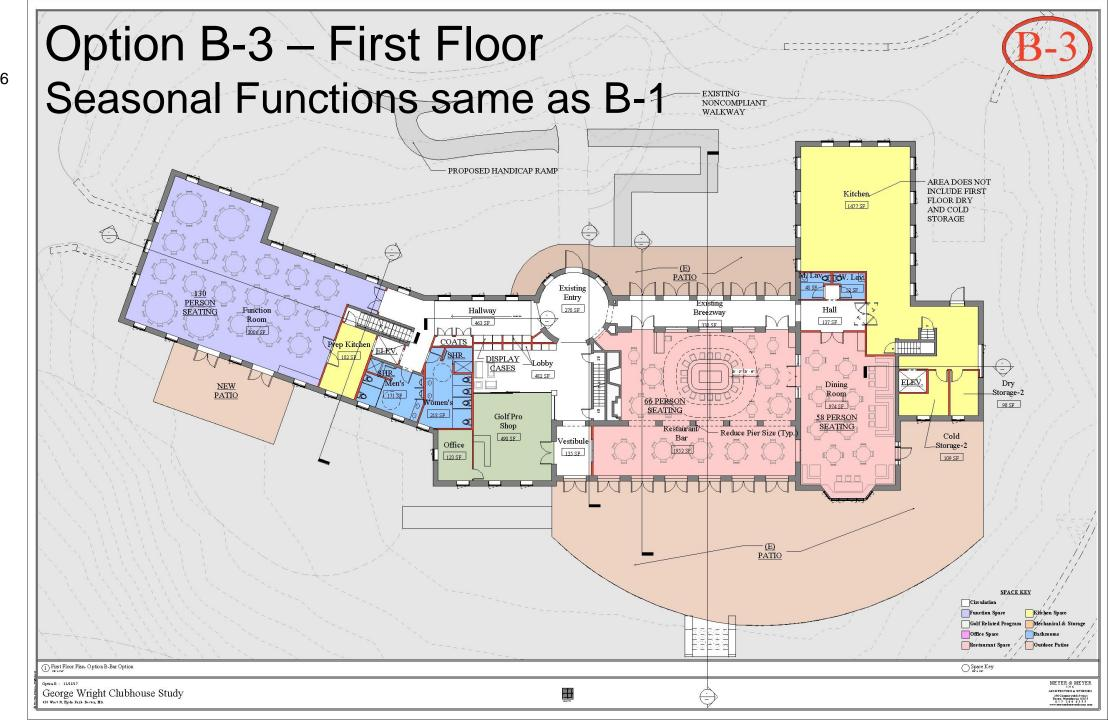
- Golf Cart Storage & Maintenance Area-74 Cart Storage- NO OUTDOOR GOLF CART STORAGE REQUIRED- 3,795sf
- See A Option for remaining program



- New Bar located in Main Hall- 93 person seating
- All other spaces same as Option B-1



- Enlarged New Barseating reduced to 66
- Same seasonal spaces as B-1



- Community Advisory Committee Comments
- Next Steps
- Project Estimate of Options
- Business Review of Function Spaces
- Draft Recommendations
- Public Meeting
- Finalize Study
- Ongoing Project
- Start Construction Winter Completing in Spring 2018
- Adding an Accessible Toilet
- Locker Room Golf Simulator Pilot Project
- Note: This Presentation to be posted on the BPRD Web site

George Wright Clubhouse Study - Phase II

Community Advisory Meeting December 7, 2017