
# ILLUSTRATIVE PLAN PARKMAN PLAYGROUND RENOVATION

(BARTIC - 32, MIDE)

LJJJLS



# RIKE MNI-KETBA BAS 255 PLAY AREA 255 PLAY AREA JNDJ 118 C LISSHJVM ELEV=139.92



# Amphitheater

# Stair along play slope

# Path

# Rubber surfacing

# Wall

## Stair

## Planting



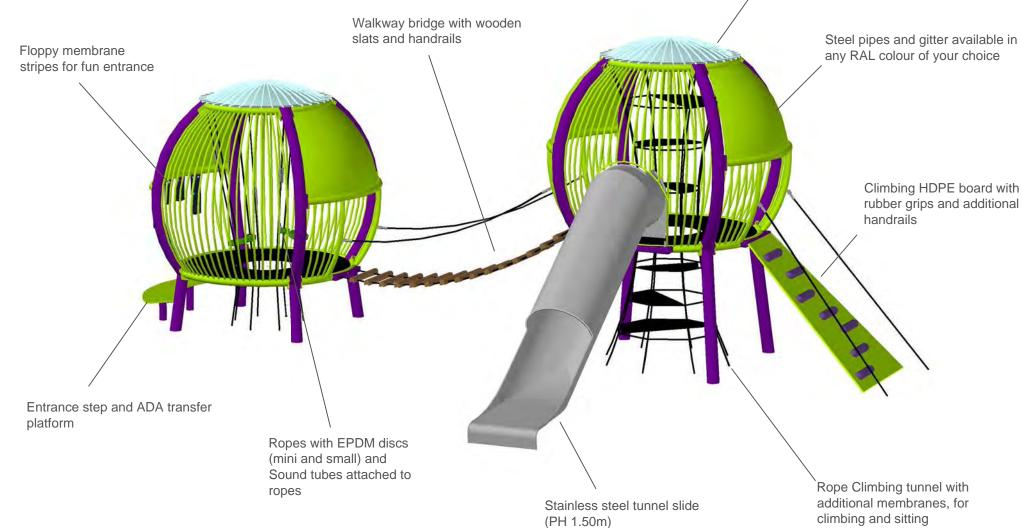
# PLAY EQUIPMENT - BIG PIECES PARKMAN PLAYGROUND RENOVATION





### PERSPECTIVE VIEW SEE THE WORLD - EXPLORER (2-5 YEAR OLD EQUIPMENT)

TODDLER CLIMBING SPHERES




### KOMPAN<sup>®</sup> DESIGN STUDIO playmazing landmarks

Climbing HDPE board with rubber grips and additional









### KOMPAN° DESIGN STUDIO playmazing landmarks LOW KEY - EXPLORER (2-5 YEAR OLD EQUIPMENT)

KOMPAN<sup>®</sup> DESIGN STUDIO playmazing landmarks

### LIGHTNING QUICK ADVENTURER (5-12 YEAR OLD EQUIPMENT)





### STRENGTH TRAINING GETTING READY TO ADVENTURE!



### SHELTER FROM THE STORM PROTECTION FROM THE ELEMENTS

### PLAY EQUIPMENT - BIG PIECES PARKMAN PLAYGROUND RENOVATION



### SLIDE LAND TO PRACTICE THOSE QUICK ESCAPES



SWING LOOKOUT I WANT TO BE TARZAN





### SPRAY FIELD TO COOL OFF WHEN THINGS HEAT UP



### COURT SPORTS **INSPIRING FUTURE CELTICS**

