Improvements to DOWNER AVE. PARK





PROJECT OVERVIEW



AGENDA

- PROJECT TEAM INTRODUCTION
- PROJECT OVERVIEW
- PRESENTATION
- LISTENING & DISCUSSION
- CLOSING REMARKS & NEXT STEPS

PROJECT TEAM

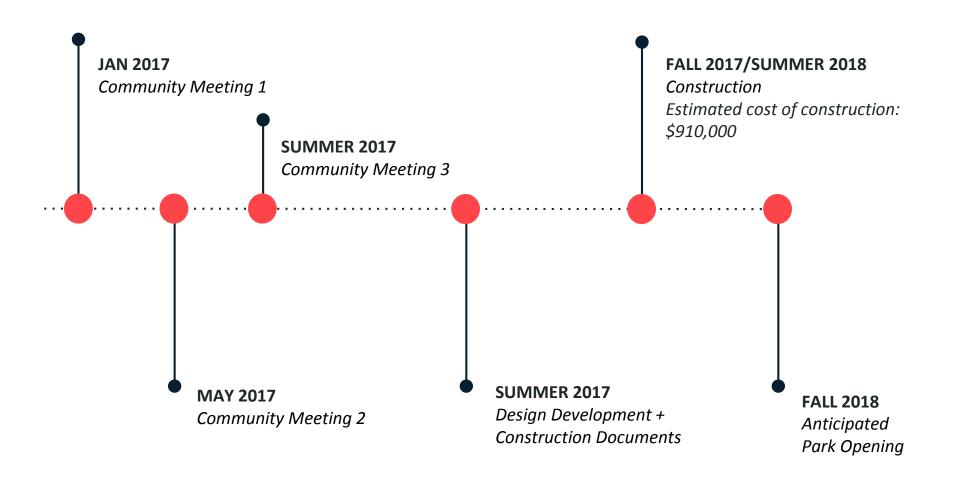


Michele Folts, Project Manager



Shauna Gillies-Smith, Landscape Architect

PROJECT SCHEDULE & FUNDING



PARK TIMELINE

Downer Ave. 1975, 1987, 2000 2017 PARK ESTABLISHMENT PARK **RENOVATIONS** Park Design+ SUMMER 2017 - FALL 2017/SUMMER 2018 Construction Park BOS: 311 Maintenance Friends ORGANIZE FRIENDS OF DOWNER Group **AVE PARK**



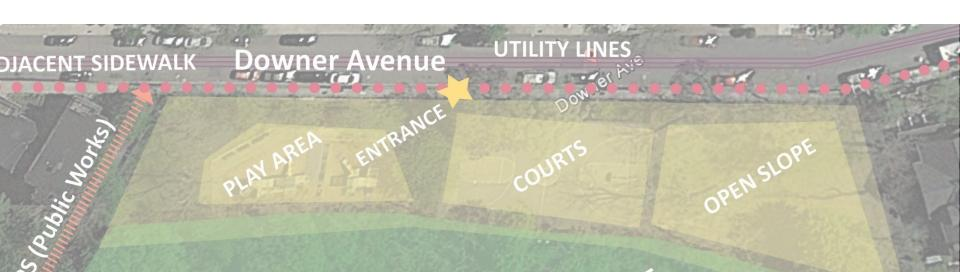
CITY OF BOSTON PRIORITIES

- Expanding walkable access to parks
- Addressing equity
- Climate resilience
- Health
- Housing and community building

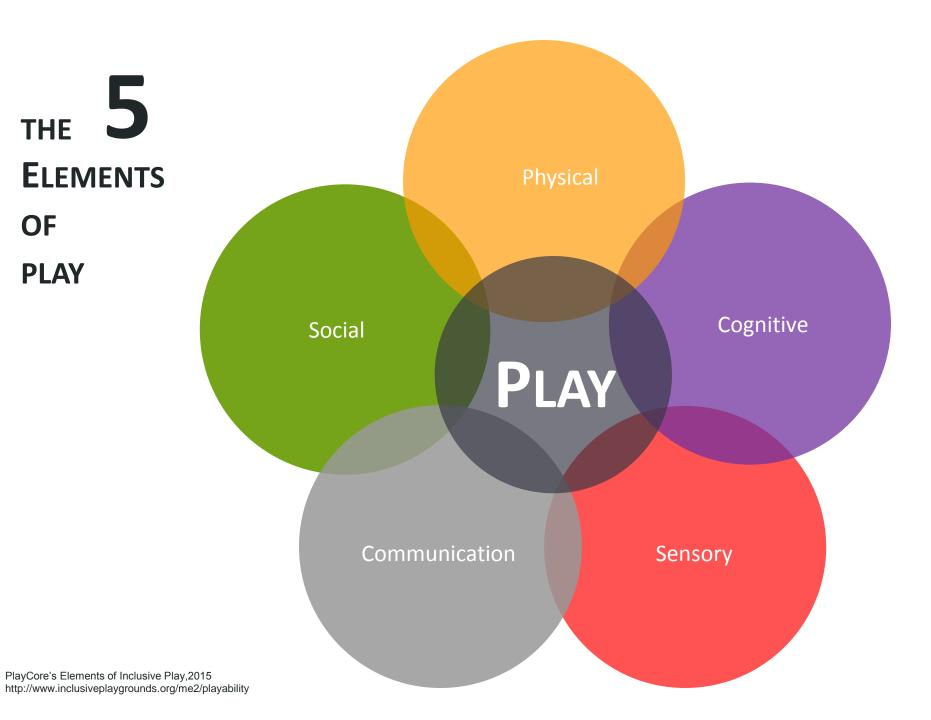


PARK & RECREATION GOALS

- Preserve And Protect Existing Trees
- Expand Usable Park Area
- Improve Universal Access
- Enhance Park Visibility
- Improve Access to Parks
- Design Flexible, Multi-functional Park Spaces



THE **ELEMENTS OF PLAY**



SOCIAL/EMOTIONAL

COOPERATION, DRAMATIC + IMAGINATIVE PLAY

SEATING + TABLE AREAS, THEMATIC PLAY ELEMENTS (SHIPS), PLAY HOUSES

PHYSICAL

GROSS MOTOR/ FINE MOTOR SKILLS, FLEXIBILITY, ACCESSIBILITY, HEALTHY RISK + VARIETY DISH SWINGS, MOVEABLE OBJECTS, SWINGS, MONKEY BARS, BALANCE

SENSORY

TOUCH, VISUAL. AUDITORY, SMELL VESTIBULAR, PROPRIOCEPTIVE + INTEROCEPTIVE

PUSH/ PULL ELEMENTS

WATER ELEMENTS, VARIED TEXTURES +

COLORS, SPINNING, MOVEABLE OBJECTS,

ROCKING

COGNITIVE

CREATIVITY, SENSE OF ACCOMPLISHMENT, PROBLEM-SOLVING, CAUSE + EFFECT, RISK ASSESSMENT

INTERACTIVE WATER ELEMENTS, ROPE CLIMBER, LINKED PLAY ELEMENTS

COMMUNICATION

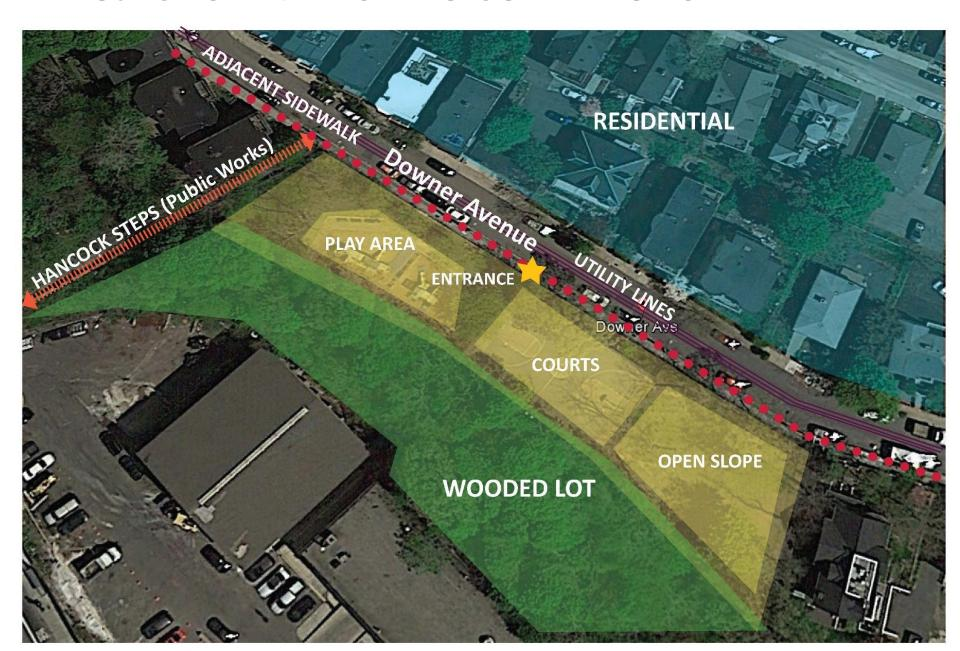
DEVELOPMENT OF RECEPTIVE + EXPRESSIVE LANGUAGE

TALK TUBES, SLIDES, THEMATIC PLAY ELEMENTS, TRIKE TRACK, SEE SAWS

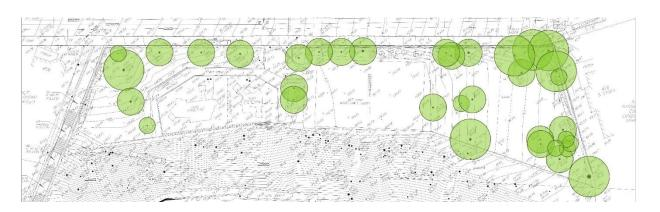
SITE ANALYSIS



PROJECT SITE: EXISTING CONDITIONS



SITE ANALYSIS-EXISTING



Large Amount of Green Open Space

Mature Trees





SITE ANALYSIS-SITE

Existing Stone Wall



Clearly Defined Park Entrance









Wooded Lot



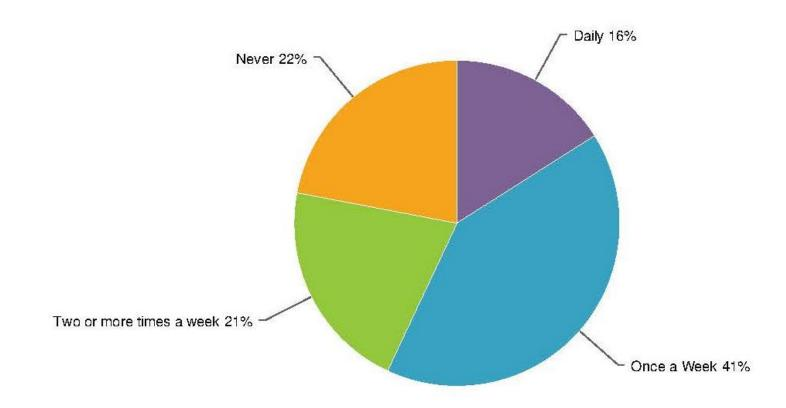
Connection to Hancock St.

ENGAGEMENT RESULTS



PROJECT KICK OFF SURVEY

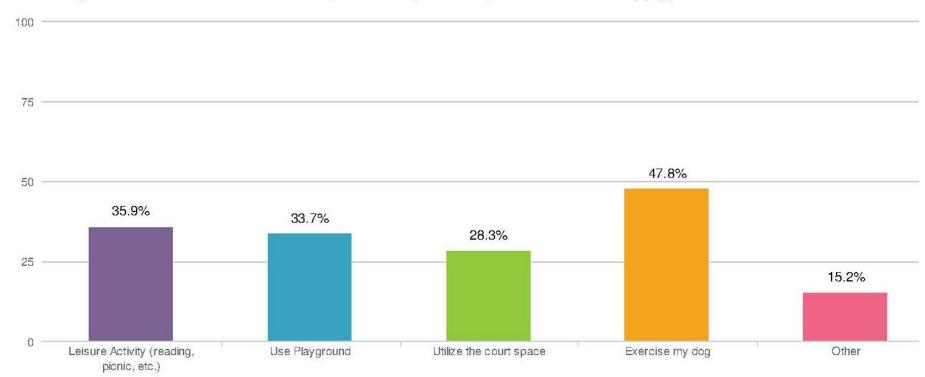
1. How often do you visit Downer Avenue Park?



Approx. 100 responses

PROJECT KICK OFF SURVEY

2. When you visit Downer Avenue Park, what do you do? (Select ALL that apply)



PARK USERS

100

60

20

36%

Children Ages 2-5

5. Who would you like this park/playground to serve?

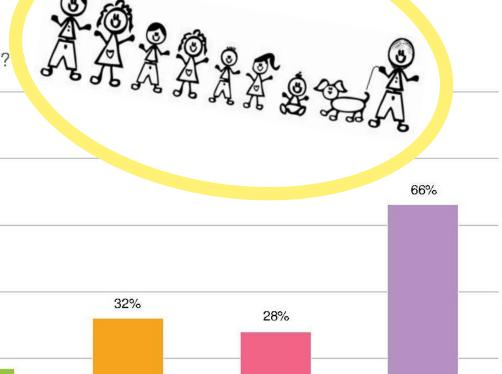
35%

Children Ages 5-12

17%

Young Adults

Adults



Seniors

All of the Above

COMMUNITY MEETING 1

01-25-2017





WHAT WE HAVE HEARD IN MEETING1

ACTIVITIES:

- FRIENDS GROUP
- ACTIVITIES FOR ADULTS W/NO KIDS/DOGS
- GAMES TABLES
- BASKETBALL COURT
- FITNESS AREA
- STAIRS FOR EXERCISE

DESIGN:

- MODIFY WALL AND REUSE STONES
- FOUNTAIN (SPLASH PAD)
- WALK THROUGH THE PARK

SPACE:

- SPACE FOR RELAXATION
- SPACES FOR TODDLERS
- SPACES FOR YOUNG ADULTS
- MEETING SPACE
- PUBLIC ART
- MORE OPEN AND INVITING
- PLAYGROUND PROJECT
- MORE ACCESSIBLE
- OPEN GREEN SPACE FOR DOGS
- NATURAL AREA
- A WAY TO SEE THE VIEW
- PLACE TO SIT

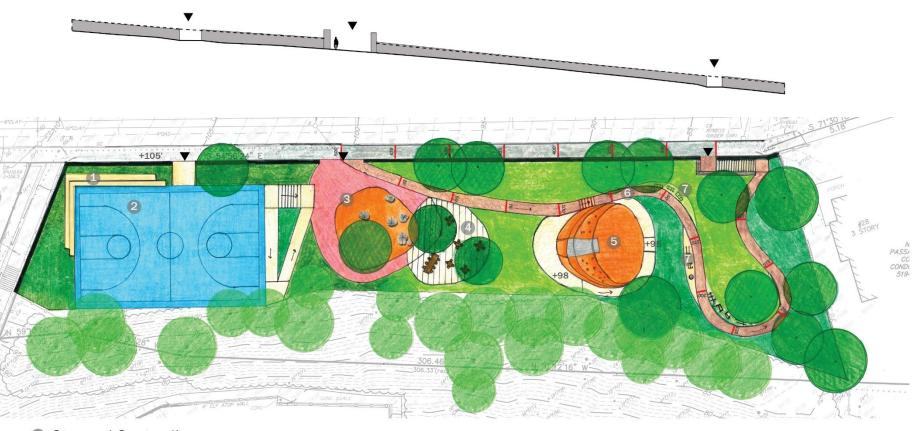
DESIGN OPTIONS

GOALS FOR TODAY:

- CONSIDER THREE DIFFERENT APPROACHES
- DISCUSS LIKES AND DISLIKES ABOUT THE DIFFERENT ORGANIZING STRATEGIES
- DISCUSS LIKES AND DISLIKES ABOUT THE DIFFERENT PARK ELEMENTS
- OTHER IDEAS



OPTION A – ACTIVITY ISLANDS



- Stepped Seatwalls
- Basketball Court
- Play Area
- Seating Area
- Slide, Climbing Landform Play Area
- 6 Fitness Path
- Fitness Structures

▼ Entrance


Full-size Basketball Court








Play and Seating Area







Slide and Landform








Fitness Trail








OPTION A_EXISTING AND NEW TREES




OPTION B - TERRACES



- Playhouse and Slide
- Play Structure
- Seating Area
- Basketball Court
- Sloped Walkway
- Seatwall
- Lawn/Optional Dog Run




Platform and Slide





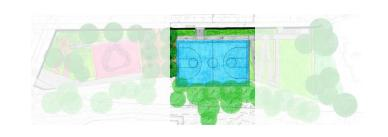
Play Structure








Full-size Basketball Court






Seating Area







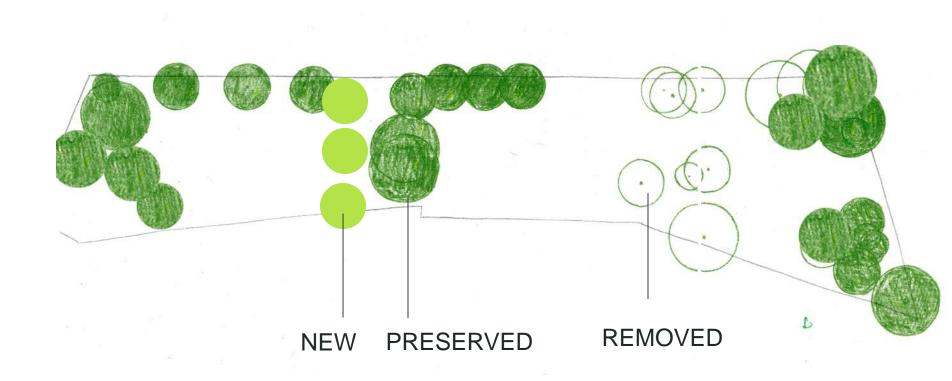
Lawn and Seatwall or Dog Run



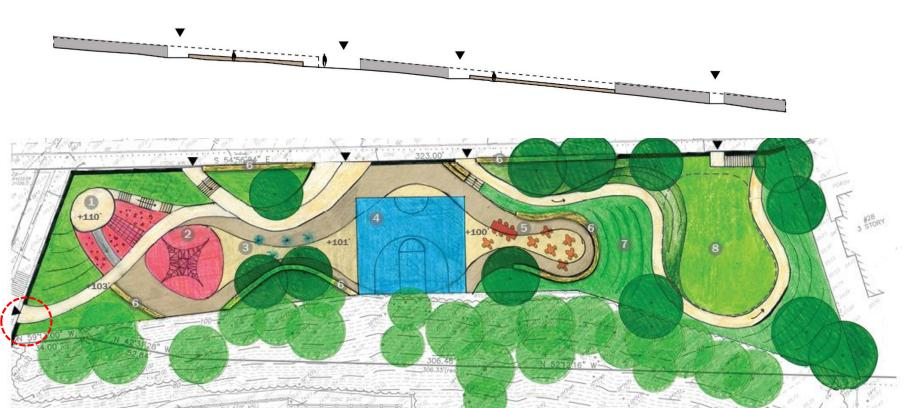




OPTION B_EXISTING AND NEW TREES



OPTION C - PLATEAU



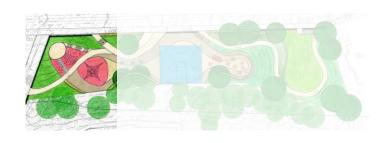
- Climbing Wall and Slide
- Play Structure
- Splash Pad
- Half Basketball Court
- Seating Area
- Seatwall
- Sloped Lawn
- S Lawn/Optional Dog Run

▼ Entrance

--- Optional Dog Fence

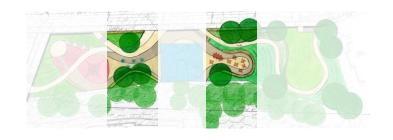
Play Area







Splash Pad and Seatwall








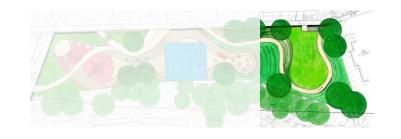
Half-size Basketball Court







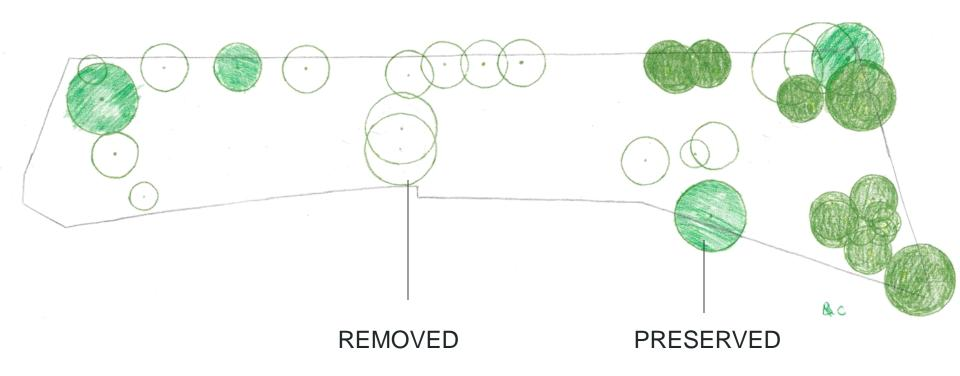
Lawn or Dog Run








OPTION C_EXISTING AND NEW TREES



LIGHTING CONCEPTS_within Site



On Play Structure

With Separate Elements

With Seating

LIGHTING CONCEPTS_within Woods



On the Fence In the Trees

LISTENING & DISCUSSION

Help us build great parks. Let us know what matters to you.



Next Meeting TBD

For questions, maintenance requests o concerns regarding any of our parks contact 311

