Improvements to

MT. HOPE STREET PARCEL 464 HYDE PARK AVENUE

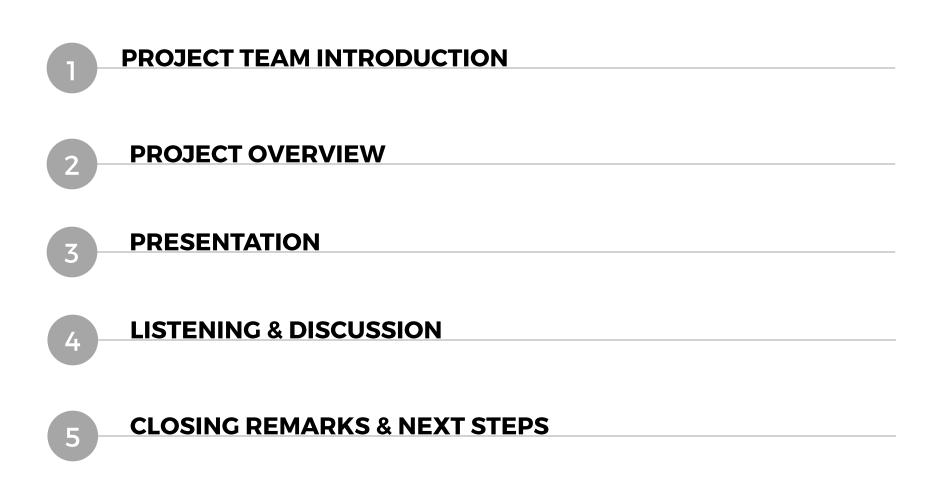
B

March 28, 2017 Boston Parks and Recreation

0







PROJECT TEAM

Cathy Baker-Eclipse

Project Manager, Design and Construction cathy.baker-eclipse@boston.gov or 617-961-3058

Marchelle Jacques-Yarde

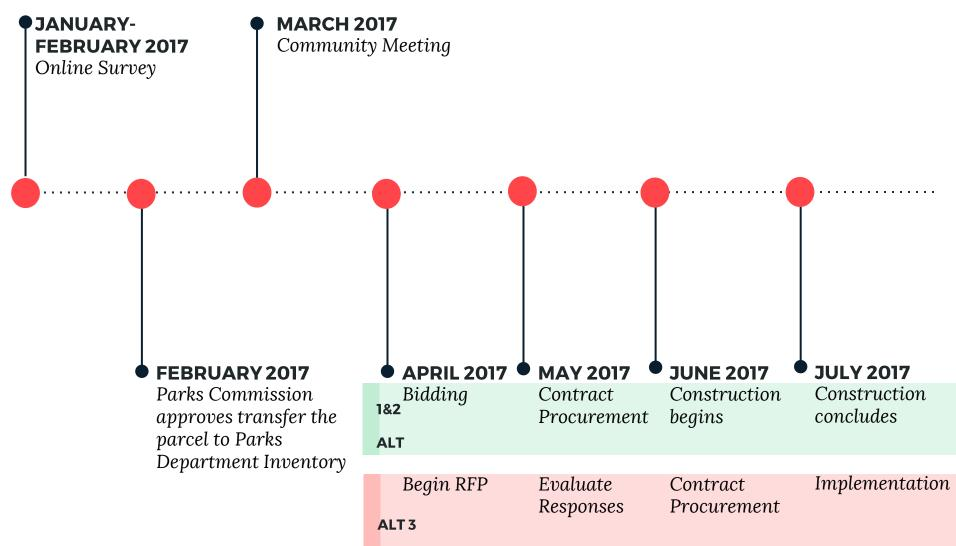
Outreach Coordinator, External Affairs marchelle.jacques-yarde@boston.gov or 617-961-3006

Daniel Murphy

Office of Neighborhood Services daniel.m.murphy@boston.gov or 617-635-3307

PROJECT SCHEDULE & FUNDING

FUNDING: \$50,000



PARK & RECREATION GOALS

- Preserve and Protect/Existing Trees
- Expand Usable Park Area
- Improve Universal Access
- Enhance Park Visibility
- Improve Park Access
- Design Flexible, Multi-functional park spaces



City of Boston Initiatives

Safety Guidelines+ Environmental Regulations

PARK DESIGN

Parks + Recreation Goals Community Input

SURVEY RESPONSES

I wish this parcel could be:

- "A green gathering space for all local citizens, of all ages and backgrounds, to enjoy and interact with the outdoors."
- "A playground or play space for toddlers elementary kids."
- "Beautiful, imaginative, fun, relaxing"
- "An accessible, safe, and clean space for community residents young and old."

least

green

sitting

kids

bus

'ees

outdoor

children

safe

tot

eniov

- "turned into some maintained open green space."
- 43/106 suggested playground/tot lot (40%)
- 29/106 suggested passive space (27%)
- 23/106 desired benches or seating (22%)
- 21/106 suggested dog space (20%)
- 15/106 suggested community garden (14%)

Other suggestions:

- Flowering/fragrant plants
- Gazebo
- Open Air Market
- Skatepark
- Youth Center
- Parking Lot
- Passive Water Feature

SITE ANALYSIS

0

SERVICE AREA

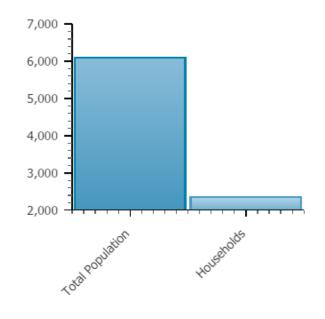
BASED ON TRUST FOR PUBLIC LAND PARKEVALUATOR® (10 MIN WALK/ 1/2 MILE)

Statistic	Value
Project Count	1
Access Point Count	3
Project Acres	0.091
Total Service Area Acres	299.492
New Service Area Acres	1.14

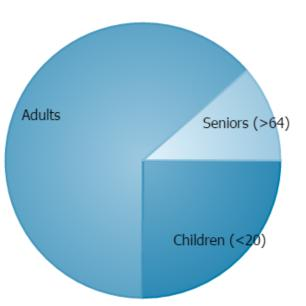


Domographie	Served		
Demographic	Total	New	
Total Population	6,090	14	
Households	2,349	5	

Total



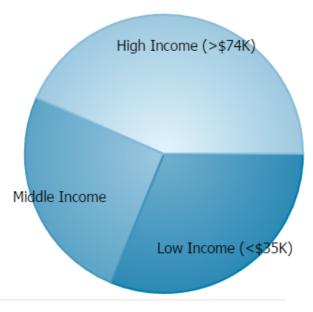
Total



Domographie	People Served		
Demographic	Total	New	
Children (<20)	1,530	4	
Adults	3,870	9	
Seniors (>64)	692	1	

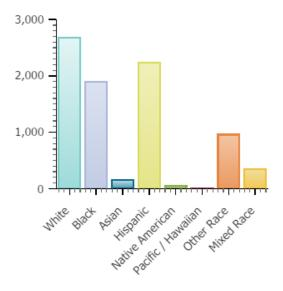
Demographic	Households Served		
	Total	New	
Low Income (<\$35K)	733	1	
Middle Income	596	1	
High Income (>\$74K)	1,019	2	

Total

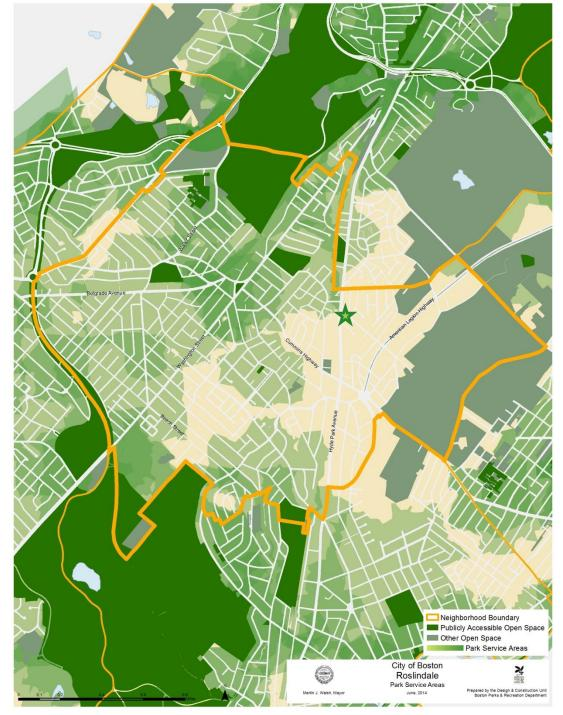


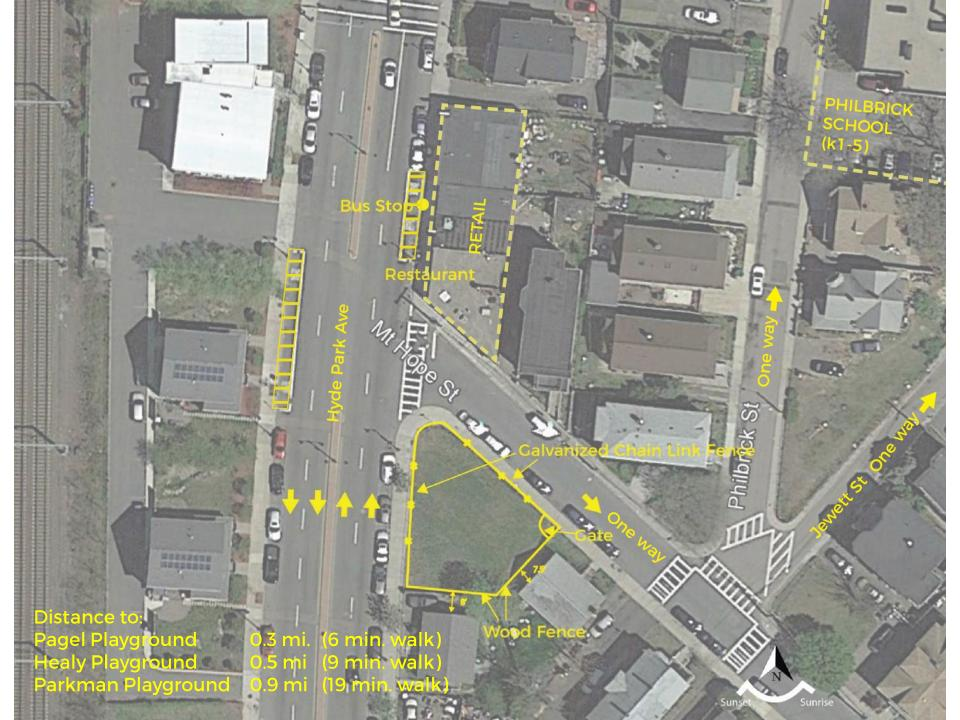
Demographic	People Served		
	Total	New	
White	2,676	5	
Black	1,896	5	
Asian	157	-	
Hispanic	2,232	6	
Native American	53	-	
Pacific / Hawaiian	3	-	
Other Race	956	3	
Mixed Race	348	1	

Total

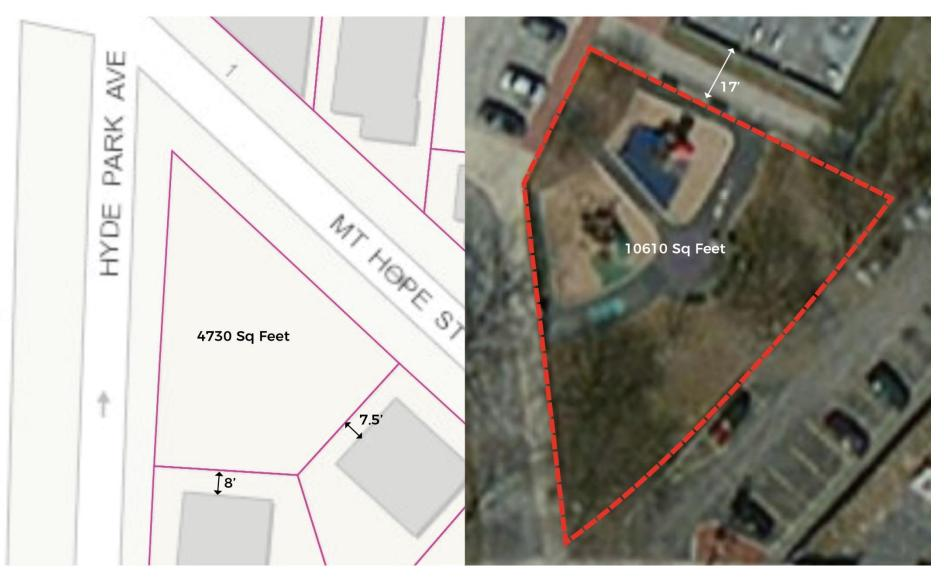


PARK SERVICE AREAS FROM 2015-2021 OPEN SPACE PLAN





SCALE COMPARISON: NEIGHBORHOOD PRECEDENTS



Healy Playground , Roslindale

Oft 20ft 40ft

SCALE COMPARISON: NEIGHBORHOOD PRECEDENTS



Healy Playground , Roslindale

Oft 20ft 40ft

SCALE COMPARISON: PLAY AREA

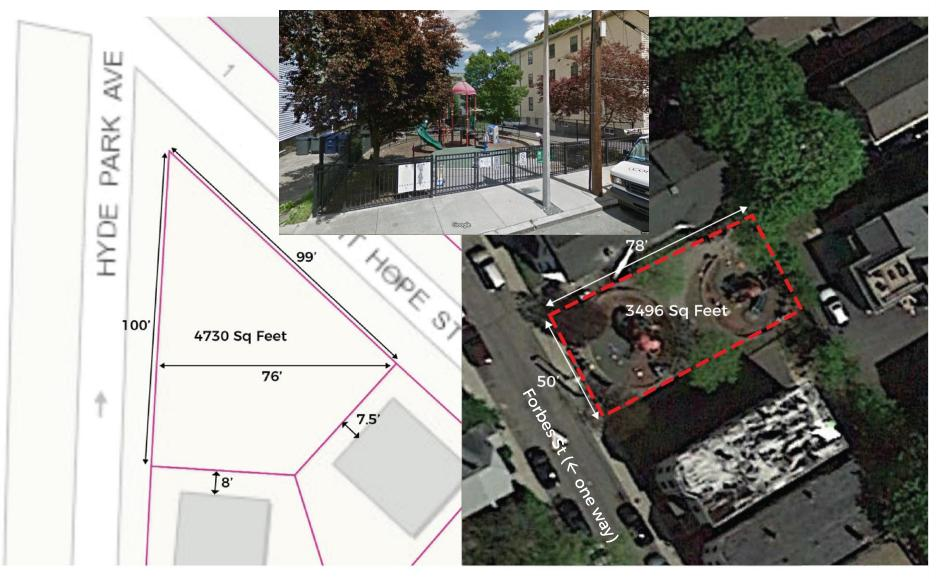


Rossmore Stedman Playground, Jamaica Plain

SCALE COMPARISON: PLAY AREA

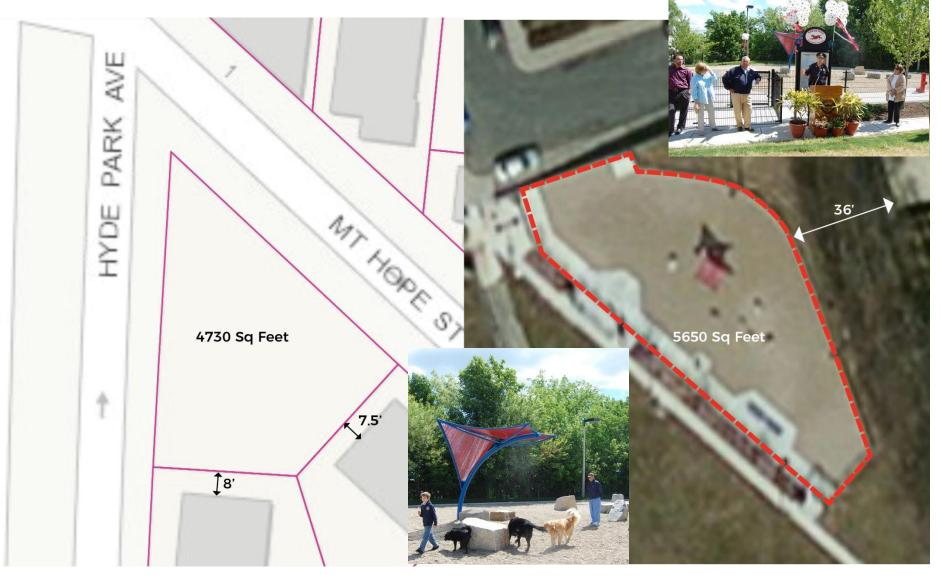


SCALE COMPARISON: PLAY AREA



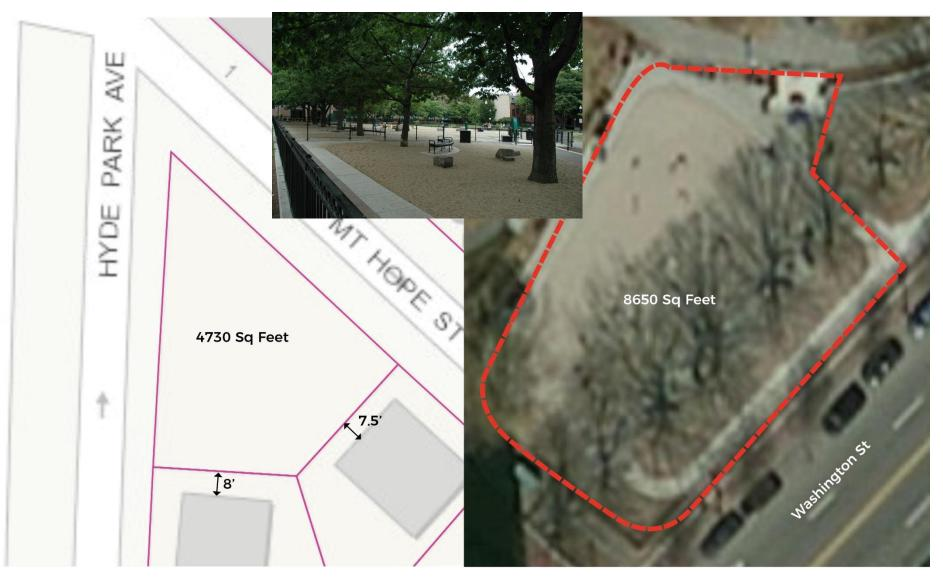
Oft 20ft 40ft

SCALE COMPARISON: DOG PARKS



Dog Recreation Space, Ronan Park, Dorchester

SCALE COMPARISON: DOG PARKS



Joe Wex Dog Area, Peters Park, South End

Oft 20ft 40ft

SCALE COMPARISON: PASSIVE



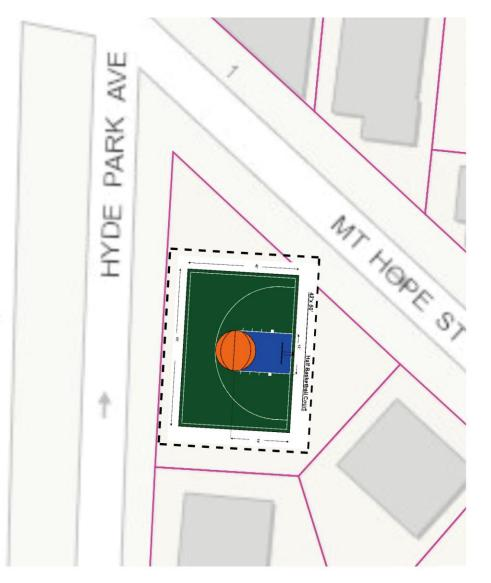
SCALE COMPARISON: PASSIVE

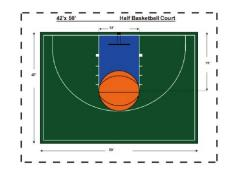


SCALE COMPARISON: PASSIVE

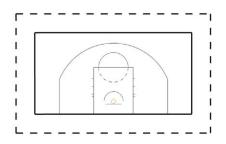


SCALE COMPARISON: ACTIVE RECREATION- BASKETBALL





42'x50' HALF BASKETBALL COURT WITH 6' BUFFER

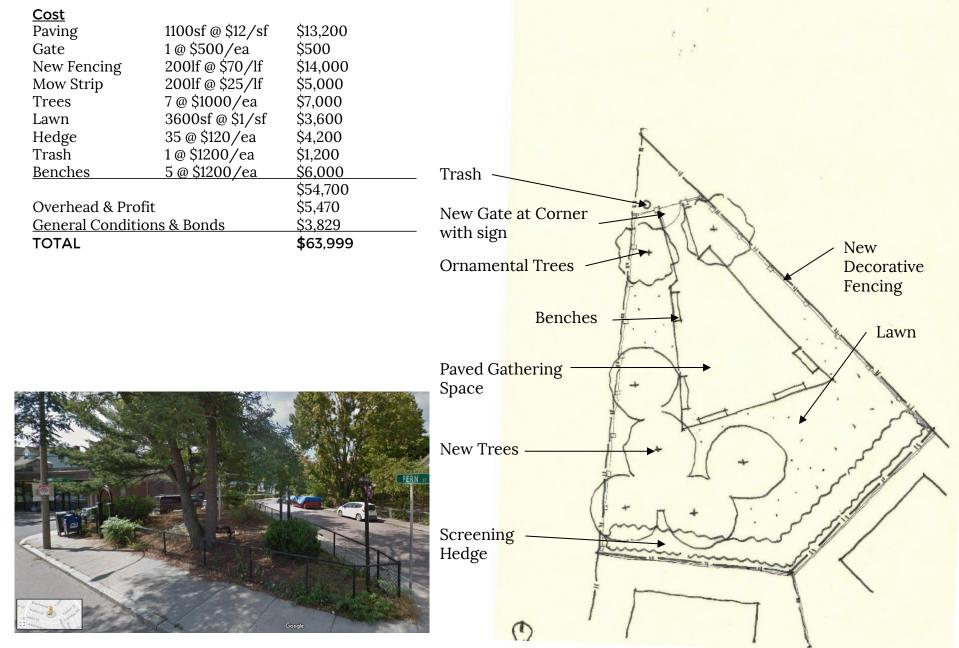


26'x50' HALF BASKETBALL COURT WITH 6' BUFFER

DESIGN ALTERNATIVES

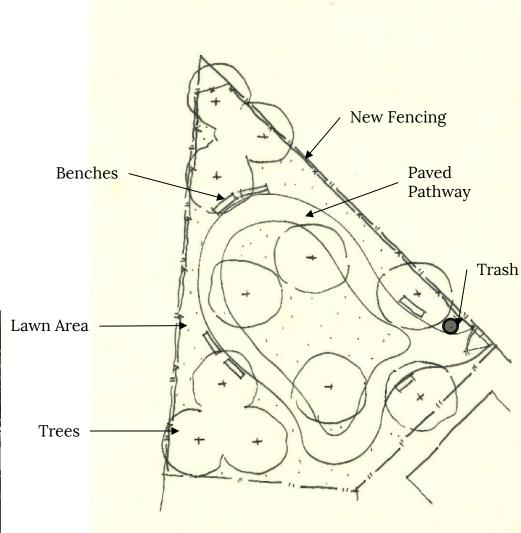
0

ALTERNATE 1: CENTRAL GATHERING SPACE



ALTERNATE 2: PATHS AND LAWN AREAS

<u>Cost</u>		
Paving	875sf @ \$6/sf	\$5,250
Gate	1 @ \$500/ea	\$500
New Fencing	200lf @ \$40/lf	\$8,000
Trees	11 @ \$1000/ea	\$11,000
Lawn	3825sf @ \$1/sf	\$3,825
Trash	1 @ \$1200/ea	\$1,200
Benches	<u>6 @ \$1200/ea</u>	\$7,200
		\$36,975
Overhead & Profit	\$3,698	
General Conditions & Bonds		\$2,588
TOTAL	\$43,261	





ALTERNATE 3: VISIONING / COMMUNITY LED

<u>COST</u>

Gate	1 @ \$500/ea	\$500
Fencing Repair	allow	\$2,000
Trees	9 @ \$1000/ea	\$9,000
Lawn	4700sf @ \$1/sf	
Trash	1 @ \$1200/ea	\$1,200
Benches w/Pads	<u>3 @ \$1500/ea</u>	\$4,500
		\$21,900
Overhead & Profit	\$2,190	
General Condition	\$1,533	
TOTAL	\$25,623	

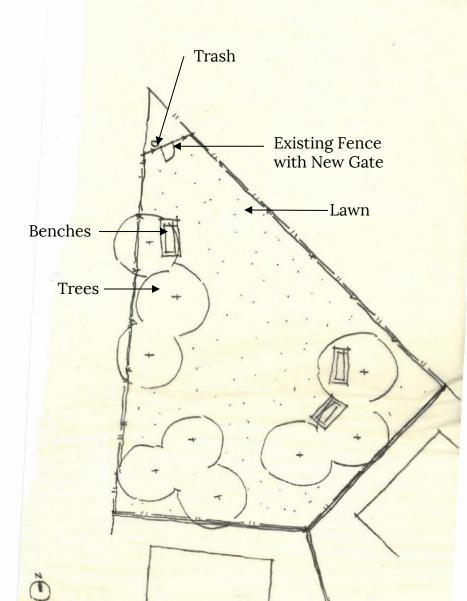
USE THE BALANCE OF THE EXISTING FUNDING FOR:

OPTION 1: Visioning design

- Issue RFQ for designers
- Design a more robust passive park or a small play area
- $\circ~$ No guarantee that COB Capital Funding will be secured

<u>OPTION 2</u>: Community led grants under \$10k to activate the space.

- Issue RFP to the public for ideas
- Use Small Changes Grant as a model
- Must be for "improvements" not programming



LISTENING & DISCUSSION

Help us build great parks by providing input on what matters to you.





Cathy Baker-Eclipse, Project Manager cathy.baker-eclipse@boston.gov or 617-961-3058

Marchelle Jacques-Yarde, Outreach Coordinator, External Affairs marchelle.jacques-yarde@boston.gov or 617-961-3006

Daniel Murphy, Office of Neighborhood Services daniel.m.murphy@boston.gov or 617-635-3307

For questions, maintenance requests or concerns regarding any of our parks, contact 311





