

Wastewater Epidemiology COVID-19 Report

Updated: 03-Jun-2024 | Data Complete Through: 29-May-2024

☑ wastewater@bphc.org



Boston Public Health Commission

Report Contents



Summary

Neighborhood Levels and Trends Citywide Overview and Trends BPHC Trend Overview by Neighborhood Citywide Percent Variant Lineages

Detailed Results

Neighborhood Levels and Data Table Results by Neighborhood Allston/Brighton Back Bay Charlestown Dorchester East Boston Hyde Park Jamaica Plain Mattapan Roslindale/West Roxbury Roxbury South Boston

Additional Information

Site Status and Details

Level and Trend Category Definitions Recommendations and Resources by

Level

Level:	Very High		
Level:	High		
Level:	Moderate		
Level:	Low		
Level:	Very Low		

Neighborhood Levels and Trends

1 sites

Hiah

Verv Hiah

4 sites

Moderate

3 sites

1 au

COVID-19

(# sites)

Verv Low



Increase

Trend

Large Increase

Large Increase

Large Increase

Increase

Increase

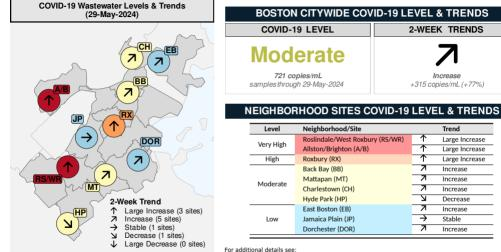
Increase

Decrease

Increase

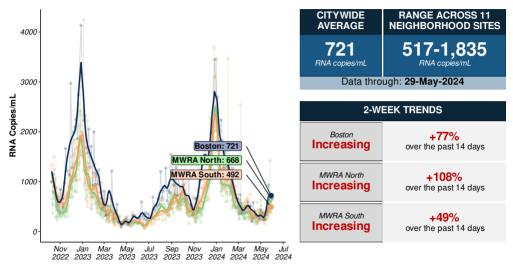
Increase

Stable



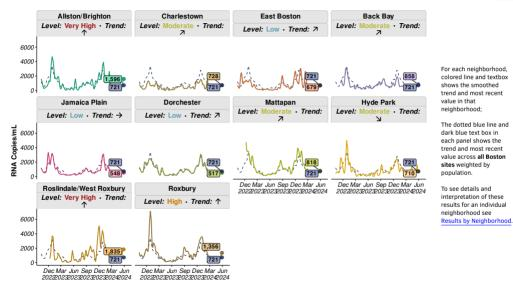
- - Results by Neighborhood
 - Detailed Neighborhood Levels and Trends Table
 - Trend and Level Category Definitions

Citywide Overview and Trends



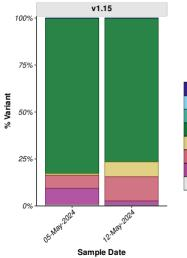
Updated: 03-Jun-2024 | Samples through: 29-May-2024 (BPHC); 29-May-2024 (MWRA) | MWRA Data: https://www.mwra.com/biobot/biobotdata.htm

BPHC Trend Overview by Neighborhood



Citywide Percent Variant Lineages





%
0.0%
0.0%
0.0%
76.5%
7.9%
12.8%
2.3%
0.4%

Average variant percentage across all BPHC sites weighted by population size | Table shows variant percentages for samples collected the week of 12-May-2024 (most recent available data); Variant results are reported weekly with a 3-week lag due to laboratory processing and analysis.

Sequencing Analysis Protocol Version: v1.15 (24-May-2024):

- XBB includes all XBB sublineages aside from those specifically reported
- · "Other variants" contains all variants not explicitly quantified.

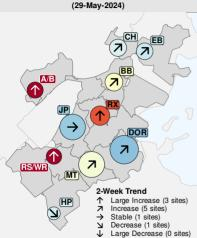
Version Changes: Added: KP.2, KP1.1 Removed: XBB.1.5, XBB.1.9

For Additional Info See:

https://www.biobot.io/covid19-variants-report-notes/

Neighborhood Levels and Data Table





COVID-19 Wastewater Levels & Trends

	COVID-19 Wastewater Levels		2-Week Trends		
NH	Conc. (copies/mL)	Level	Trend	Diff. (copies/mL)	% Change
BOSTON	721	Moderate	Increase	+315	
RS/WR	1,835	Very High	Large Increase	+1,361	+287%
A/B	1,596	Very High	Large Increase	+1,242	+352%
RX	1,356	High	Large Increase	+1,008	+290%
BB	858	Moderate	Increase	+402	+88%
MT	818	Moderate	Increase	+464	+131%
СН	728	Moderate	Increase	+334	+85%
HP	710	Moderate	Decrease	-157	-18%
EB	679	Low	Increase	+424	+167%
JP	548	Low	Stable	+9	+2%
DOR	517	Low	Increase	+189	+58%



Concentration Levels: Very High: >1,400 copies/mL: High: 1,050-1,400 copies/mL: Moderate: 700-1.050 copies/mL; Low: 350-700 copies/mL; Very Low: ≤350 copies/mL

2-Week Trend Categories: Large Increase: >+500 copies/mL; Increase: +150 to +500 copies/mL; Stable: -150 to +150 copies/mL; Decrease: -500 to -150 copies/mL; Large Decrease: ≤-500 copies/mL

Results by Neighborhood

- Allston-Brighton (A/B)
- Back Bay (BB)
- Charlestown (CH)
- Dorchester (DOR)
- East Boston (EB)
- Hyde Park (HP)
- Jamaica Plain (JP)
- Mattapan (MT)
- Roslindale/West Roxbury (RS/WR)
- Roxbury (RX)
- South Boston (SB)

Allston/Brighton

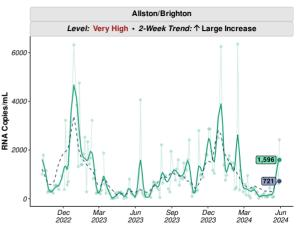


Level: Very High

- Average value in <u>A/B</u> over the past week: 1,596 copies/mL.
- This value is <u>very high</u> compared to past values and <u>higher</u> than the citywide average (721 copies/mL).

Trend: **↑ Large Increase**

- Over the past two weeks, values in <u>A/B</u> are <u>increasing</u>.
- Change compared to two weeks ago: +1,242 copies/mL (+352%).



Updated: 03-Jun-2024 | Samples through: 29-May-2024 (A/B);

Back Bay

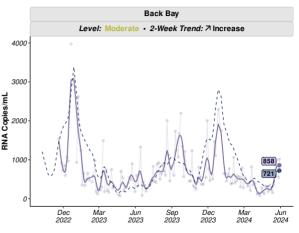


Level: Moderate

- Average value in **BB** over the past week: <u>858</u> copies/mL.
- This value is <u>moderate</u> compared to past values and <u>similar</u> than the citywide average (<u>721</u> copies/mL).

Trend: 7 Increase

- Over the past two weeks, values in **BB** are **increasing**.
- Change compared to two weeks ago: <u>+402</u> copies/mL (+88%).



Updated: 03-Jun-2024 | Samples through: 29-May-2024 (BB);

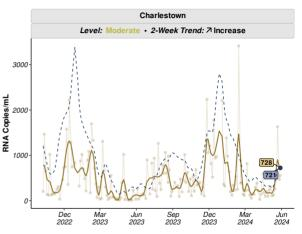
Charlestown

Level: Moderate

- Average value in <u>CH</u> over the past week: <u>728</u> copies/mL.
- This value is <u>moderate</u> compared to past values and <u>similar</u> than the citywide average (<u>721</u> copies/mL).

Trend: 7 Increase

- Over the past two weeks, values in <u>CH</u> are increasing.
- Change compared to two weeks ago: +334 copies/mL (+85%).



Updated: 03-Jun-2024 | Samples through: 29-May-2024 (CH);

Dorchester

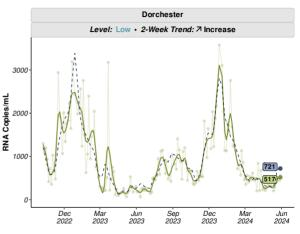


Level: Low

- Average value in <u>DOR</u> over the past week: <u>517</u> copies/mL.
- This value is low compared to past values and similar than the citywide average (721 copies/mL).

Trend: 7 Increase

- Over the past two weeks, values in **DOR** are **increasing**.
- Change compared to two weeks ago: <u>+189</u> copies/mL (+58%).



Updated: 03-Jun-2024 | Samples through: 29-May-2024 (DOR);

East Boston

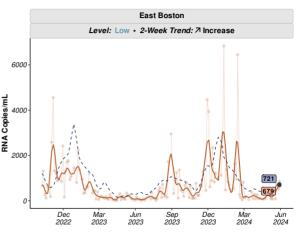


Level: Low

- Average value in **EB** over the past week: 679 copies/mL.
- This value is <u>low</u> compared to past values and <u>similar</u> than the citywide average (<u>721</u> copies/mL).

Trend: 7 Increase

- Over the past two weeks, values in **EB** are **increasing**.
- Change compared to two weeks ago: <u>+424</u> copies/mL (+167%).



Updated: 03-Jun-2024 | Samples through: 29-May-2024 (EB);

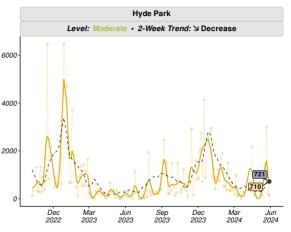
Hyde Park

Level: Moderate

- Average value in <u>HP</u> over the past week: <u>710</u> copies/mL.
- This value is <u>moderate</u> compared to past values and <u>similar</u> than the citywide average (<u>721</u> copies/mL).

Trend: 🖌 Decrease

- Over the past two weeks, values in <u>HP</u> are <u>decreasing</u>.
- Change compared to two weeks ago: <u>-157</u> copies/mL (-18%).



Updated: 03-Jun-2024 | Samples through: 29-May-2024 (HP);

See recommended actions and resources based on levels and trends in this neighborhood.

RNA Copies/mL

Jamaica Plain

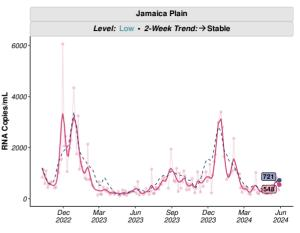


Level: Low

- Average value in <u>JP</u> over the past week: <u>548</u> copies/mL.
- This value is <u>low</u> compared to past values and <u>similar</u> than the citywide average (<u>721</u> copies/mL).

Trend: → <u>Stable</u>

- Over the past two weeks, values in <u>JP</u> are <u>stable</u>.
- Change compared to two weeks ago: <u>+9</u> copies/mL (+2%).



Updated: 03-Jun-2024 | Samples through: 29-May-2024 (JP);

Mattapan

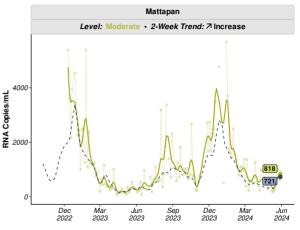


Level: Moderate

- Average value in <u>MT</u> over the past week: <u>818</u> copies/mL.
- This value is <u>moderate</u> compared to past values and <u>similar</u> than the citywide average (<u>721</u> copies/mL).

Trend: 7 Increase

- Over the past two weeks, values in <u>MT</u> are increasing.
- Change compared to two weeks ago: <u>+464</u> copies/mL (+131%).



Updated: 03-Jun-2024 | Samples through: 29-May-2024 (MT);

Roslindale/West Roxbury

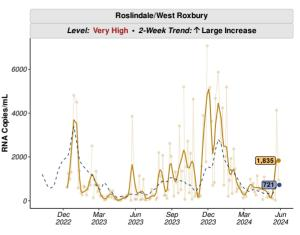


Level: Very High

- Average value in **RS/WR** over the past week: 1,835 copies/mL.
- This value is very high compared to past values and higher than the citywide average (721 copies/mL).

Trend: **↑ Large Increase**

- Over the past two weeks, values in **RS/WR** are **increasing**.
- Change compared to two weeks ago: +1,361 copies/mL (+287%).



Updated: 03-Jun-2024 | Samples through: 27-May-2024 (RS/WR);

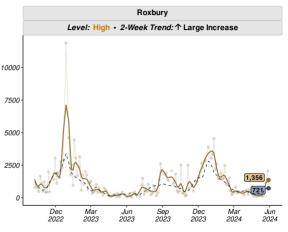
Roxbury

Level: High

- Average value in <u>**RX**</u> over the past week: 1,356 copies/mL.
- This value is high compared to past values and higher than the citywide average (721 copies/mL).

Trend: **1** Large Increase

- Over the past two weeks, values in **RX** are **increasing**.
- Change compared to two weeks ago: +1,008 copies/mL (+290%).



Updated: 03-Jun-2024 | Samples through: 29-May-2024 (RX);

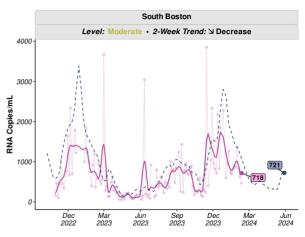
See recommended actions and resources based on levels and trends in this neighborhood.

RNA Copies/mL

South Boston



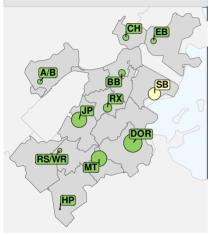
- As of 11-Feb-2024, sampling at the South Boston site has been paused indefinitely due to sewer construction
- Data for South Boston are shown through 11-Feb-2024



Updated: 03-Jun-2024 | Samples through: 11-Feb-2024 (SB);

Site Status and Details

Status of Sampling Sites (03-Jun-2024)



a Active

(n=10)

Paused

(n=1)

Site Status

(N=11)

#	Neighborhood	Date Site Confirmed	Site Status	Pop. Covered	% Neighborhood Covered
01	A/B	02-Oct-2022	Active	2,684	4.0%
02	СН	02-Oct-2022	Active	3,736	18.3%
03	EB	02-Oct-2022	Active	3,178	6.3%
04	BB	20-Nov-2022	Active	4,551	8.1%
05	SB	30-Oct-2022	Paused*	14,962	35.8%
07	JP	02-Oct-2022	Active	23,573	56.9%
08	DOR	02-Oct-2022	Active	34,562	23.8%
09	MT	11-Dec-2022	Active	24,441	80.5%
10	HP	02-Oct-2022	Active	1,262	3.5%
11	RS/WR	11-Dec-2022	Active	2,165	3.5%
12	RX	02-Oct-2022	Active	7,036	16.5%



Level and Trend Category Definitions



Concentration Levels

Concentration Level	Concentration Value (Copies/mL)
Very High	>1,400
High	1,050-1,400
Moderate	700-1,050
Low	350-700
Very Low	≤350

2-Week Trend Categories

	Trend Category	Trend Value (Copies/mL)
\uparrow	Large Increase	>+500
7	Increase	+150 to +500
\rightarrow	Stable	-150 to +150
И	Decrease	-500 to -150
\downarrow	Large Decrease	≤-500





Wastewater viral levels in your neighborhood indicate **very high risk** of COVID-19 infection.

Based on this level, BPHC urgently recommends the following practices to prevent COVID-19 in your community:

- Wear a high-quality mask or respirator
- If you are at high risk of getting very sick, consider limiting non-essential indoor activities in public where you could be exposed.
- If you have close contact with someone at <u>high risk of getting very sick</u>, consider self-testing to detect infection before contact, and consider wearing a high-quality mask when indoors with them

- Stay up-to-date on vaccinations.
- Seek testing and possible treatment if you get sick
- Stay home when sick and avoid contact with others who are sick
- Improve indoor airflow and ventilation
- Wash your hands often and cover coughs and sneezes
- Follow CDC recommendations for isolation if you have COVID-19 and for what to do if you are exposed to someone with COVID-19

- Find a <u>vaccination clinic</u> in your neighborhood
- Find a testing site or pickup a free at-home test kit in your neighborhood
- Find treatment for COVID-19 including free telehealth and in home treatment.
- Call or visit the Mayor's Health Line
- Learn more about COVID-19 and find additional resources: COVID-19: Know the Facts Find the Truth





Wastewater viral levels in your neighborhood indicate high risk of COVID-19 infection.

Based on this level, BPHC strongly recommends the following practices to prevent COVID-19 in your community:

- Wear a high-quality mask or respirator
- If you have close contact with someone at high risk of getting very sick, consider self-testing to detect infection before contact, and consider wearing a high-quality mask when indoors with them
- Stay up-to-date on vaccinations.
- · Seek testing and possible treatment if you get sick
- Stay home when sick and avoid contact with others who are sick
- Improve indoor airflow and ventilation
- Wash your hands often and cover coughs and sneezes
- Follow CDC recommendations for isolation if you have COVID-19 and for what to do if you are exposed to someone with COVID-19

- Find a <u>vaccination clinic</u> in your neighborhood
- Find a testing site or pickup a free at-home test kit in your neighborhood
- Find treatment for COVID-19 including free telehealth and in home treatment.
- Call or visit the Mayor's Health Line
- Learn more about COVID-19 and find additional resources: COVID-19: Know the Facts Find the Truth

Level: Moderate



Wastewater viral levels in your neighborhood indicate **moderate risk** of COVID-19 infection.

Based on this level, BPHC recommends the following practices to prevent COVID-19 in your community:

- If you are at high risk of getting very sick, wear a
 high-quality mask or respirator in public indoor spaces
- If you have close contact with someone at <u>high risk of getting very sick</u>, consider self-testing to <u>detect infection before contact</u>, and consider wearing a high-quality mask when indoors with them
- Stay up-to-date on vaccinations.
- Seek testing and possible treatment if you get sick
- Stay home when sick and avoid contact with others who are sick
- Improve indoor airflow and ventilation
- Wash your hands often and cover coughs and sneezes
- Follow CDC recommendations for isolation if you have COVID-19 and for what to do if you are exposed to someone with COVID-19

- Find a vaccination clinic in your neighborhood
- Find a testing site or pickup a free at-home test kit in your neighborhood
- Find treatment for COVID-19 including free telehealth and in home treatment.
- Call or visit the Mayor's Health Line
- Learn more about COVID-19 and find additional resources: COVID-19: Know the Facts Find the Truth

Level: Low



Wastewater viral levels in your neighborhood indicate **low risk** of COVID-19 infection.

Based on this level, BPHC recommends the following practices to prevent COVID-19 in your community:

- Continue to monitor wastewater levels and trends
- Stay up-to-date on vaccinations.
- Seek testing and possible treatment if you get sick
- Stay home when sick and avoid contact with others who are sick
- Improve indoor airflow and ventilation
- · Wash your hands often and cover coughs and sneezes
- Follow CDC recommendations for isolation if you have COVID-19 and for what to do if you are exposed to someone with COVID-19

- Find a <u>vaccination clinic</u> in your neighborhood
- Find a testing site or pickup a free at-home test kit in your neighborhood
- Find treatment for COVID-19 including free telehealth and in home treatment.
- Call or visit the Mayor's Health Line
- Learn more about COVID-19 and find additional resources: COVID-19: Know the Facts Find the Truth

Level: Very Low



Wastewater viral levels in your neighborhood indicate **very low risk** of COVID-19 infection.

Based on this level, BPHC recommends the following practices to prevent COVID-19 in your community:

- Continue to monitor wastewater levels and trends
- Stay up-to-date on vaccinations.
- Seek testing and possible treatment if you get sick
- Stay home when sick and avoid contact with others who are sick
- Improve indoor airflow and ventilation
- · Wash your hands often and cover coughs and sneezes
- Follow CDC recommendations for <u>isolation</u> if you have COVID-19 and for <u>what to do if you are exposed</u> to someone with COVID-19

- Find a <u>vaccination clinic</u> in your neighborhood
- Find a testing site or pickup a free at-home test kit in your neighborhood
- Find treatment for COVID-19 including free telehealth and in home treatment.
- Call or visit the Mayor's Health Line
- Learn more about COVID-19 and find additional resources: COVID-19: Know the Facts Find the Truth