

#### Wastewater Epidemiology Flu & RSV Report

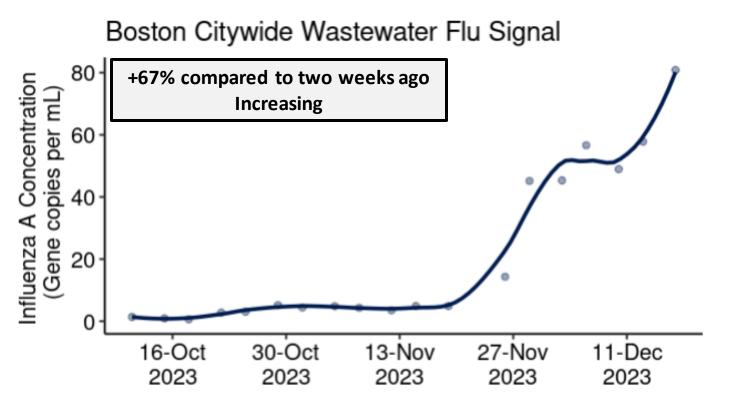
**Updated**: 2023-12-22 | **Data Complete Through**: 2023-12-13

☑ wastewater@bphc.org



#### Flu Overview





The amount of influenza viruses in Boston wastewater is **increasing**, suggesting a growing risk of flu.

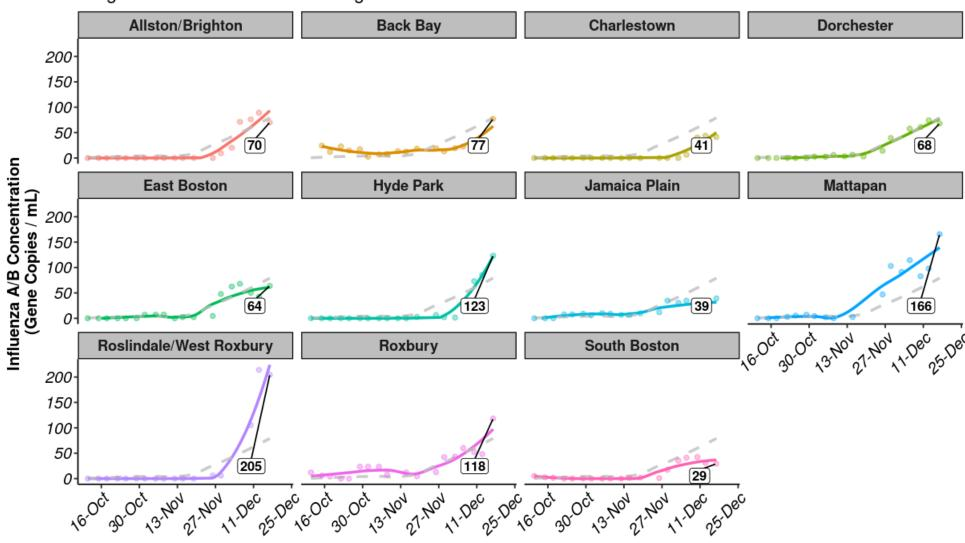
BPHC is working on methods to calculate risk levels and trends using wastewater data to assist with interpreting these results. Data collection for Influenza A & B, and RSV in Boston wastewater began in October 2022.

For more information, please visit the <u>Boston</u> <u>Wastewater Monitoring website</u>.

# Flu Neighborhood Trends

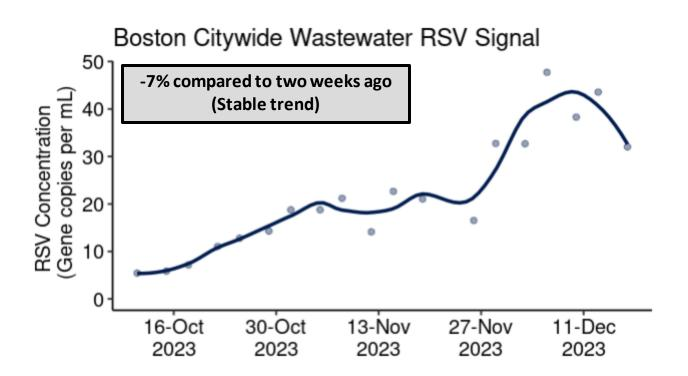


Neighborhood Wastewater Flu Signal



### **RSV Overview**





The amount of RSV in Boston wastewater is **decreasing**, suggesting a falling risk of RSV.

BPHC is working on methods to calculate risk levels and trends using wastewater data to assist with interpreting these results. Data collection for Influenza A & B, and RSV in Boston wastewater began in October 2022.

For more information, please visit the <u>Boston</u> <u>Wastewater Monitoring website</u>.

# **RSV Neighborhood Trends**





