

Wastewater Epidemiology COVID-19 Report

Updated: 18-Dec-2023 | **Data Complete Through**: 13-Dec-2023



Report Contents



Summary

Overview and Trends

Results by Neighborhood

BPHC Neighborhood Trends

Variant Results

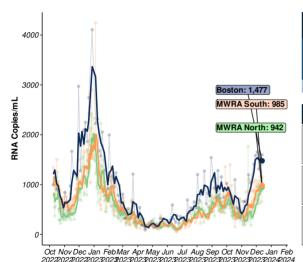
Percent Variant Lineages (Citywide)

Status & Details

Neighborhood Site Status and Details

Overview and Trends





CITYWIDE AVERAGE 1,477 RNA copies/mL

RANGE ACROSS 11
NEIGHBORHOOD SITES
540-2,315

RNA copies/mL

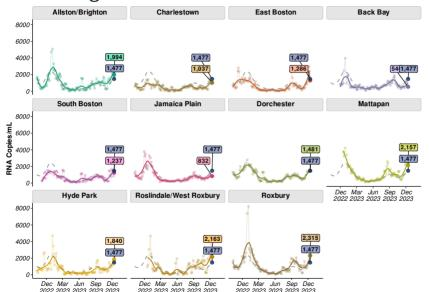
Data through: 13-Dec-2023

2-W	2-WEEK TRENDS			
Boston Stable	-3% over the past 14 days			
MWRA North Increasing	+80% over the past 14 days			
MWRA South Increasing	+16% over the past 14 days			

Updated: 18-Dec-2023 | Samples through: 13-Dec-2023 (BPHC): 13-Dec-2023 (MWRA) | MWRA Data: https://www.mwra.com/bjobot/bjobot/data.htm

BPHC Neighborhood Trends

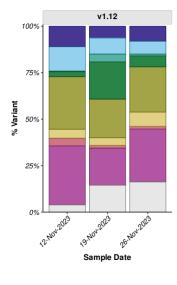




Points shown are 3-sample average values (i.e., 8-day moving average); line shows smoothed trend for 8-day moving average; dotted grey line in each panel represents average across all Boston sites weighted by population,

Percent Variant Lineages (Citywide)





%	
8.1%	
6.9%	
0.9%	
5.9%	
24.3%	
7.6%	
1.4%	
28.5%	
16.2%	

Average variant percentage across all BPHC sites weighted by population size | Table shows variant percentages for samples collected the week of 26-Nov-2023 (most recent available data); Variant results are reported weekly with a 3-week lag due to laboratory processing and analysis.

Sequencing Analysis Protocol Version: v1.12 (04-Dec-2023):

- *XBB includes all XBB sublineages aside from those specifically reported
- "Other variants" contains all variants not explicitly quantified.

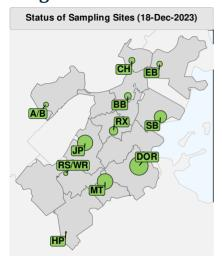
Version Changes: Added: • HV.1

For Additional Info See:

https://www.biobot.io/covid19-variants-report-notes/

Neighborhood Site Status and Details





#	Neighborhood	Date Site Confirmed	Site Status	Pop. Covered	% Neighborhood Covered
01	A/B	02-Oct-2022	Active	2,684	4.0%
02	CH	02-Oct-2022	Active	3,736	18.3%
03	EB	02-Oct-2022	Active	3,178	6.3%
04	BB	20-Nov-2022	Active	4,551	8.1%
05	SB	30-Oct-2022	Active	14,962	35.8%
07	JP	02-Oct-2022	Active	23,573	56.9%
80	DOR	02-Oct-2022	Active	34,562	23.8%
09	MT	11-Dec-2022	Active	24,441	80.5%
10	HP	02-Oct-2022	Active	1,262	3.5%
11	RS/WR	11-Dec-2022	Active	2,165	3.5%
12	RX	02-Oct-2022	Active	7,036	16.5%

Site Status (N=11)



Active (n=11)