

Wastewater Epidemiology COVID-19 Report

Updated: 06-Nov-2023 | Data Complete Through: 01-Nov-2023



Report Contents

Summary Overview and Trends

Results by Neighborhood

BPHC Neighborhood Trends

Variant Results

Percent Variant Lineages (Citywide)

Status & Details

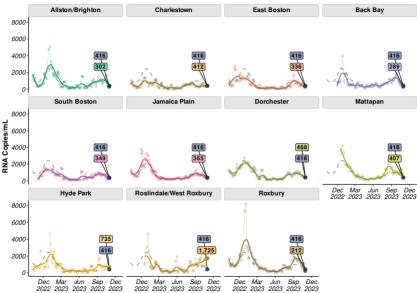
Neighborhood Site Status and Details

Overview and Trends



Updated: 06-Nov-2023 | Samples through: 01-Nov-2023 (BPHC); 30-Oct-2023 (MWRA) | MWRA Data: https://www.mwra.com/biobot/biobotdata.htm

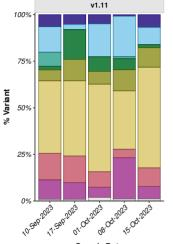
BPHC Neighborhood Trends



Points shown are 3-sample average values (i.e., 8-day moving average); line shows smoothed trend for 8-day moving average; dotted grey line in each panel represents average across all Boston sites weighted by population.

Percent Variant Lineages (Citywide)





| Variant | % | | |
|-----------|-------|--|--|
| XBB* | 6.9% | | |
| XBB.1.5 | 9.1% | | |
| XBB.1.9 | 0.0% | | |
| XBB.1.9.1 | 1.7% | | |
| XBB.1.9.2 | 10.5% | | |
| | 54.0% | | |
| XBB.1.16 | 10.0% | | |
| FL.1.5.1 | 6.6% | | |
| Other | 1.2% | | |
| | | | |

Average variant percentage across all BPHC sites weighted by population size [Table shows variant percentages for samples collected the week of 15-Oct-2023 (most recent available data); Variant results are reported weekly with a 3-week lag due to laboratory processing and analysis.

Sequencing Analysis Protocol Version: v1.11 (28-Sep-2023):

- *XBB includes all XBB sublineages aside from those specifically reported
- · "Other variants" contains all variants not explicitly quantified.

Version Changes: Added: • FL.1.5.1

For Additional Info See:

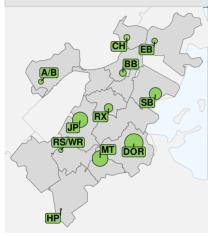
https://www.biobot.io/covid19-variants-report-notes/

Sample Date

Neighborhood Site Status and Details



Status of Sampling Sites (06-Nov-2023)



| # | Neighborhood | Date Site Confirmed | Site Status | Pop. Covered | % Neighborhood Covered |
|----|--------------|------------------------|----------------|-----------------|------------------------------|
| 01 | A/B | 02-Oct-2022 | Active | 2,684 | 4.0% |
| 02 | СН | 02-Oct-2022 | Active | 3,736 | 18.3% |
| 03 | EB | 02-Oct-2022 | Active | 3,178 | 6.3% |
| 04 | BB | 20-Nov-2022 | Active | 4,551 | 8.1% |
| 05 | SB | 30-Oct-2022 | Active | 14,962 | 35.8% |
| 07 | JP | 02-Oct-2022 | Active | 23,573 | 56.9% |
| | | | | , | |
| 08 | DOR | 02-Oct-2022 | Active | 34,562 | 23.8% |
| 09 | MT | 11-Dec-2022 | Active | 24,441 | 80.5% |
| 10 | HP | 02-Oct-2022 | Active | 1,262 | 3.5% |
| 11 | RS/WR | 11-Dec-2022 | Active | 2,165 | 3.5% |
| 12 | RX | 02-Oct-2022 | Active | 7,036 | 16.5% |

