

# RESTORATION OF CHILD FOUNTAINS AND LANDSCAPE IMPROVEMENTS TO THE ARLINGTON STREET ENTRANCE OF THE PUBLIC GARDEN



90% CONSTRUCTION DOCUMENTS

October 31, 2022

IN CONJUNCTION WITH THE BOSTON PARKS & RECREATION DEPARTMENT

#### PROJECT TEAM

LANDSCAPE ARCHITECT HALVORSON | TIGHE & BOND 25 KINGSTON ST 5R BOSTON. MA 02111

CIVIL & ELECTRICAL ENGINEER BRYANT ASSOCIATES, INC. 90 CANAL ST #301 BOSTON, MA, 02114 617.248.0300

FOUNTAIN CONSULTANT
DAN EUSER WATERARCHITECTURE, INC.
401 QUEENS QUAY WEST, UNIT 102
TORONTO, ON, CA, M5V2Y2

GEOTECHNICAL ENGINEER GEI CONSULTANTS 400 UNICORN PARK DRIVE WOBURN, MA 01801

STRUCTURAL ENGINEER
LEMESSURIER
1380 SOLDIER'S FIELD ROAD
BOSTON, MA 02135


WATERPROOFING ENGINEER SIMPSON GUMPERTZ & HEGER INC. 41 SEYON STREET, BUILDING 1, SUITE 500 WALTHAM, MA 02453

COST ESTIMATOR
DAEDALUS PROJECTS, INC.
1 FANEUIL HALL MARKETPLACE, SOUTH
MARKET BUILDING, SUITE 4195
BOSTON, MA 02109

SURVEYOR NITSCH ENGINEERING, INC. 2 CENTER PLZ STE 430 BOSTON, MA 02108



KEY PLAN



#### **DRAWING LIST**

LANDSCAPE ARCHITECTURAL DRAWINGS	
L0.0	EXISTING CONDITIONS PLAN
L0.1	SITE PREPARATION AND DEMOLITION PLAN

L1.0 MATERIALS PLAN

L2.0 LAYOUT PLAN L3.0 GRADING PLAN

L4.0 PLANTING PLAN

L5.0 LANDSCAPE DETAILS

LF1.0 LANDSCAPE FOUNTAIN DETAILS

#### CIVIL DRAWINGS

C1.0 UTILITIES PLAN

C2.1 SITE DETAILS - 1 C2.2 SITE DETAILS - 2

C2.3 SITE DETAILS - 3

#### FOUNTAIN DRAWINGS

W1.0 FOUNTAIN SITE PLAN

W2.0 FOUNTAIN DETAIL PLANS

W3.0 FOUNTAIN SECTIONS

W4.0 FOUNTAIN VAULT DETAILS

#### WATERPROOFING DRAWINGS

WP110 VAULT SECTION FOR WATERPROOFING WP111 VAULT WATERPROOFING DETAILS

#### **HVAC DRAWINGS**

H1.0 HVAC LEGEND AND GENERAL NOTES

H2.0 HVAC VAULT AND SITE PLAN

H3.0 HVAC DETAILS AND SCHEDULES

#### ELECTRICAL DRAWINGS

E1.0 POWER PLAN

## **Project Goals**

- 1.) To return the visual prominence of these fountains and enhance the visitor experience.
- 2.) To enhance safety by lessoning the fountains' water depth.
- 3.) To update the fountain systems to meet current codes. Today all fountains need to be recirculating, and have all water re-charged on site and kept out of the city's stormwater system.
- 4.) To add lighting within the fountain basin to illuminate the bronze sculptures and water spray features.
- 5.) To revitalize the overgrown entrance landscape with a design that enhances this major access into the Garden.








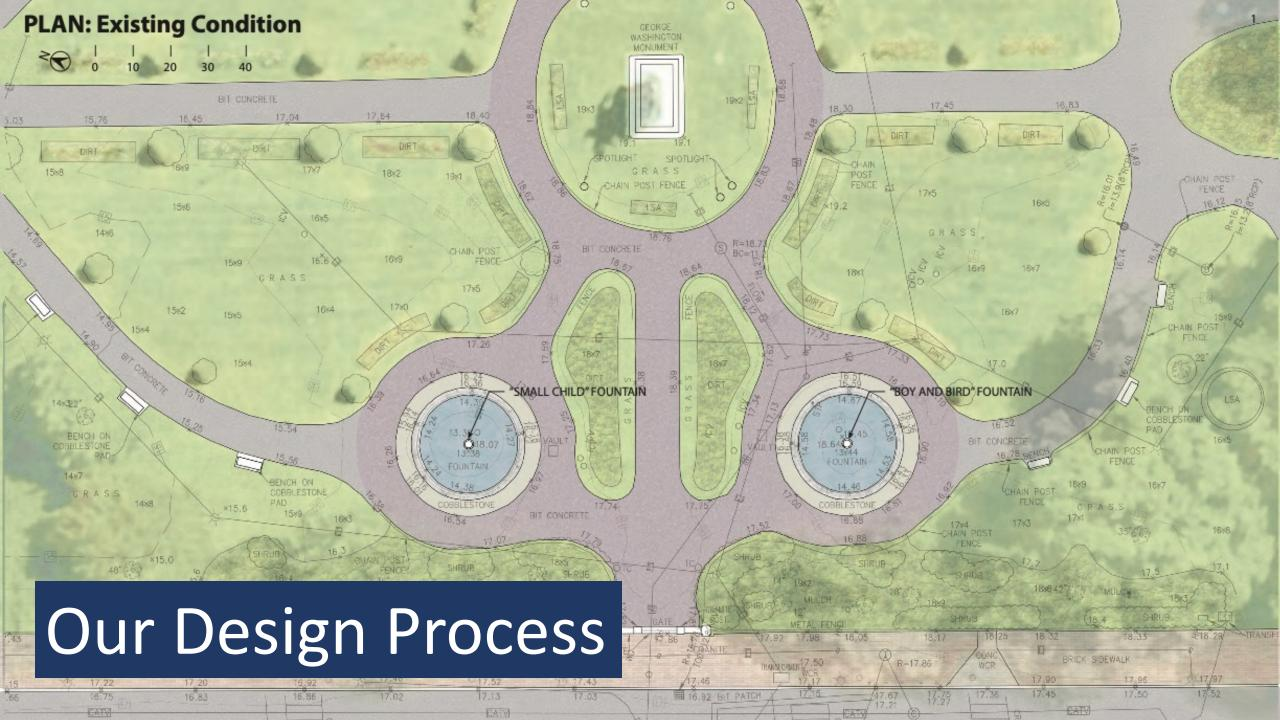
History: View looking West in 1870. Notice elevated coping stones of fountains; Slope of boardwalks going down from Arlington St.

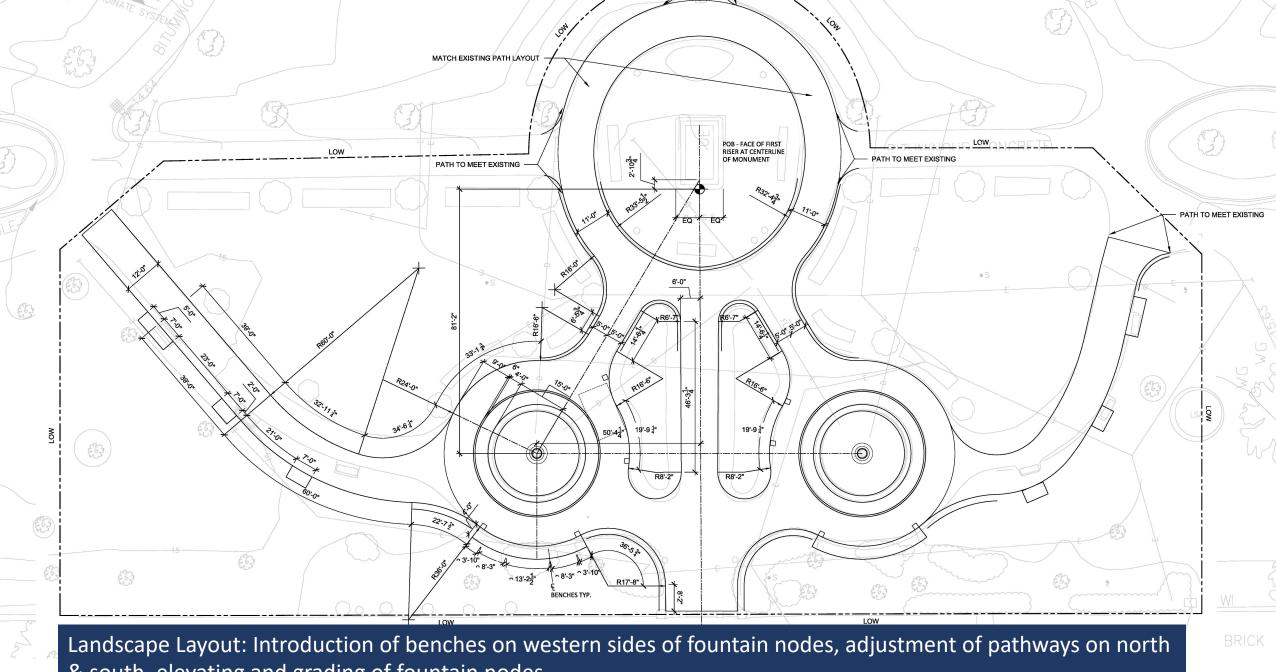


History: Early 1900's on the left and 1945 on the right. Note precedent of benches, raised elevation of pathways/fountain node, and less dense shrub borders.




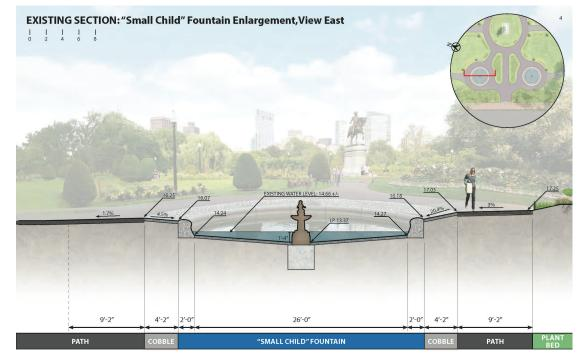






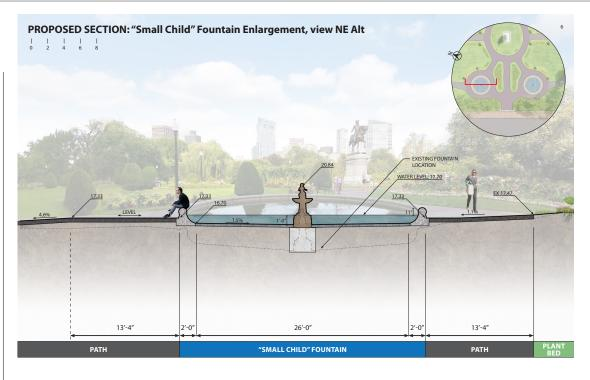
& south, elevating and grading of fountain nodes



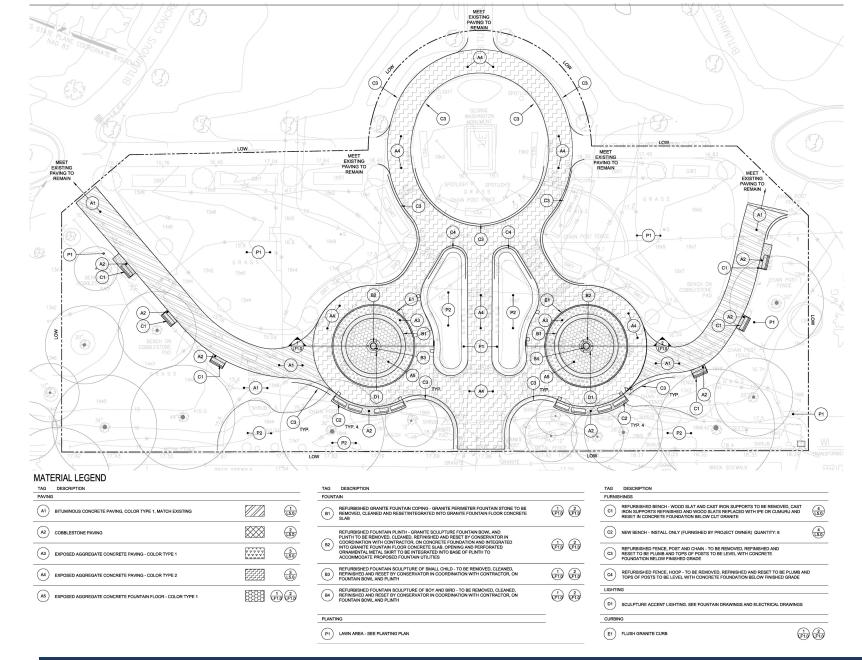








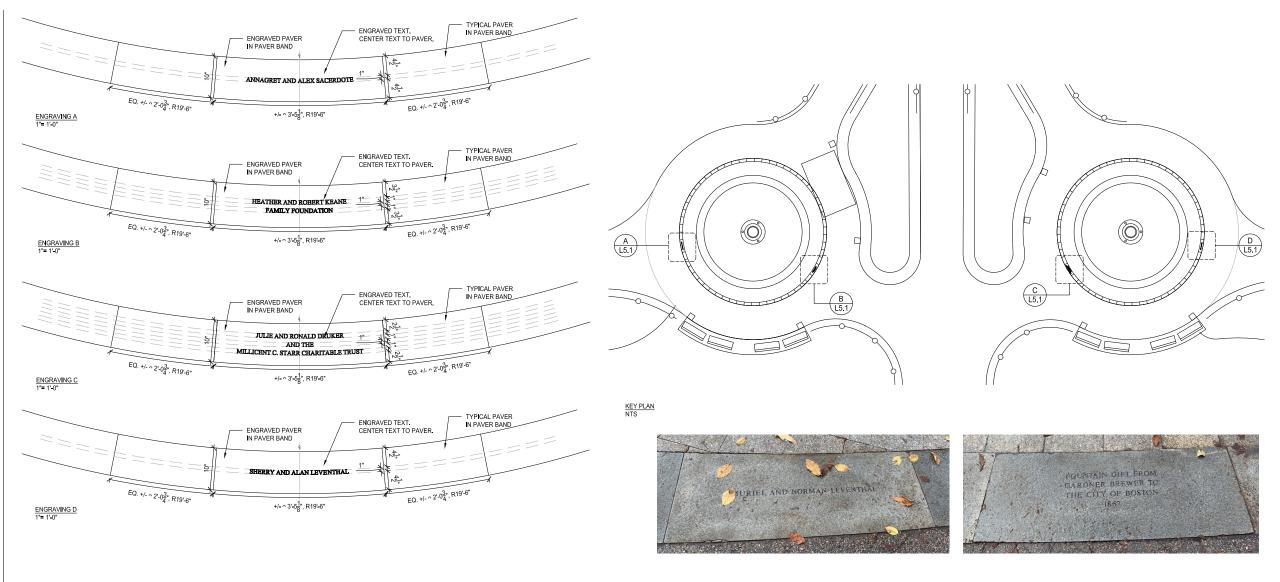
Landscape Layout at Fountain Nodes: Raising of the fountains and regrading of the surrounding plaza to provide an accessible user experience. Same approach on both fountain nodes.





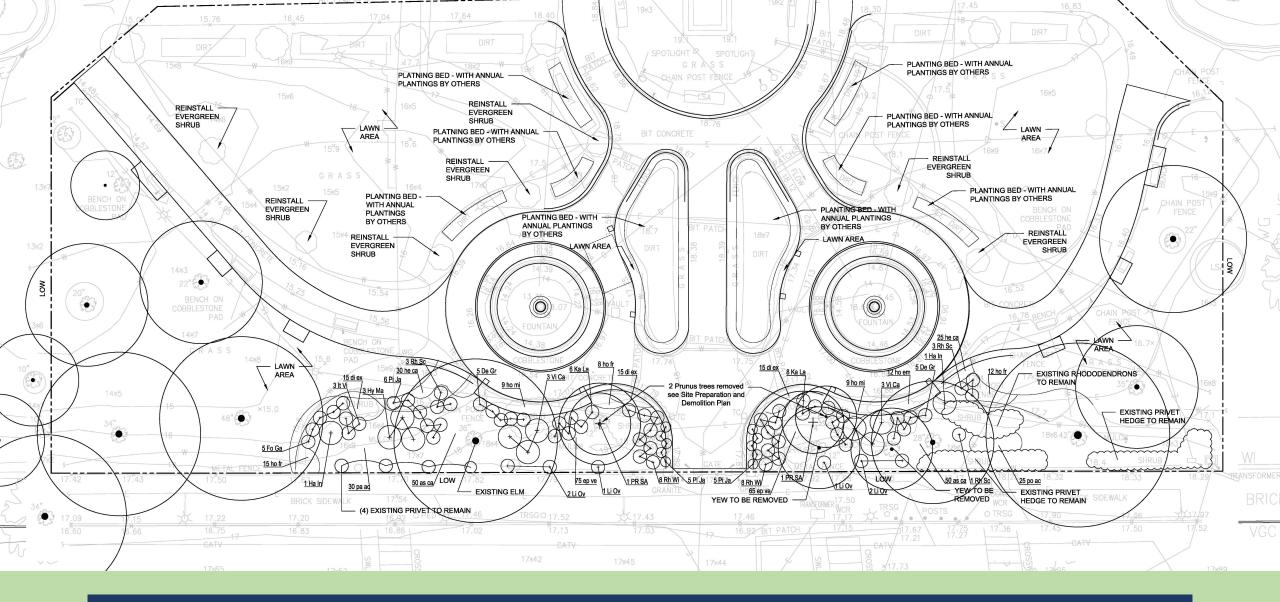
### Exposed aggregate samples



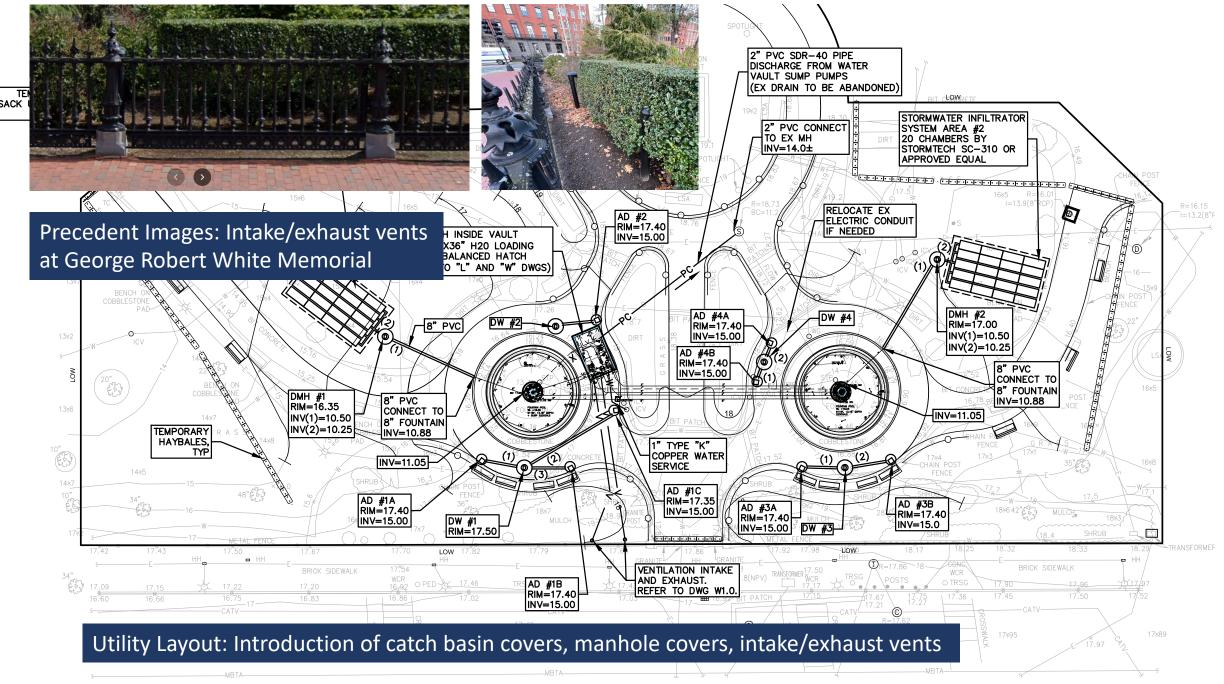


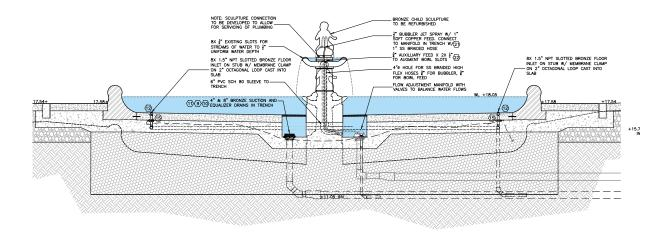
ENGRAVING PAVERS

Landscape Detail: Introduction of inscribed donor pavers; precedent images from Brewer Plaza

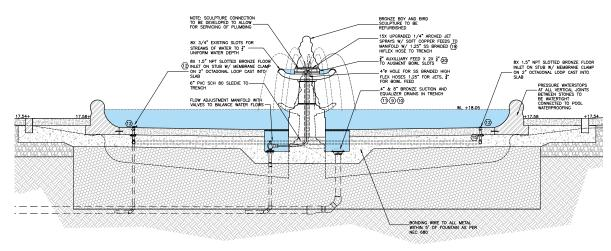


Arlington St Bed Planting: Goal is to build upon successful plantings in other areas of the Garden while showcasing four seasons of color with a palette of shrubs and perennials while balancing the formal display beds with the border beds. Provide a visual buffer to the street but still allow view sheds.





2 SMALL CHILD FOUNTAIN - MECHANICAL SECTION



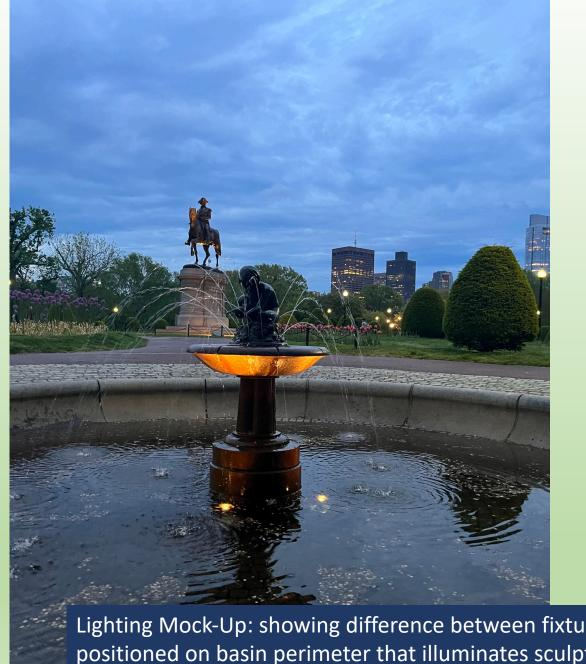




Precedent Image: Fountain grates


BOY AND BIRD FOUNTAIN - MECHANICAL SECTION
Scale: 1/2" = 1'-0"

Landscape Fountain Details: Exposing existing granite coping units by raising the fountain, lowering the water depth





Lighting Mock-Up: showing difference between fixture up lighting (not very effective) and fixtures positioned on basin perimeter that illuminates sculpture pedestal, the art, and the water spray.





Lighting Mock-Up: showing two of the four proposed locations Detail goal is for fixture to sit in a submerged niche covered with a louvered grate that is flush with the basin.



